

The QTL Series High Bay family features a lightweight extruded aluminum body, 2FT and 4FT length options and up to 60,000 lumens resulting in a versatile solution for endless applications. The included mounting hardware makes the QTL Series High Bay quick to install and will provide a long-lasting, durable light source for years to come.

Take control of your lighting with our TCP SmartStuff accessories such as the SmartBox and smart high bay sensor. Install select motion/daylight sensors to control SmartBox high bays, set groups for aisleways or set timers and schedules - with TCP SmartStuff, you have options.

Reasons to choose the LED QTL Series High Bay from TCP

- Lightweight, quick install construction
- Standard frosted lens for glare control
- No shadows for smooth, even lighting
- Damp location rated
- 0-10V smooth dimming
- 250W or 400W HID equivalent

- 50,000 hour rated life
- Wide 160° field angle beam spread reduces cave effect
- Optional controls available
- Includes 6-foot power cord
- TCP SmartStuff compatible

Ideal Applications

- High ceiling locations
- Commercial settings

- Industrial settings
- Warehouses











QTL Series High Bay - 2'

Applications

The QTL Series High Bay family is a versatile solution for endless applications. With a lightweight extruded aluminum body and included mounting hardware, the QTL Series QHB by TĆP is quick to install and will provide a long-lasting, durable light source for years to come.

Features

- Lightweight, quick install construction
- Standard frosted lens for glare control
- No shadows for smooth, even lighting
- Damp location rated
- 0-10V smooth, no flicker dimming
- Operating temperature: -4° to 122°F
- 250W or 400W HID equivalent
- Long 50,000 hour rated life
- LED design provides wide beam spread and clean cutoff
- Optional battery backup or motion sensors available
- Includes 6-foot power cord

Hardware Included

- 2 tong hangers
- 5' jack chains
- 6' pre-wired cord





Installation

DLC 5.1 Standard

Before hanging installation, please consult your local ordinances and building codes.

Catalog Ordering Matrix Example: QHB2UZDA250K

QHB	2	U	ZD	A3	50K		
FAMILY	LENGTH	VOLTAGE ³	CONTROLS	LUMEN PACKAGE (Power) ^{1,2}	ССТ	FACTORY INSTALLED OPTIONS	FACTORY INSTALLED CONTROLS
QHB - QTL Series High Bay	2 - 2 foot	U – 120-277V H – 347-480V C – 120-347V	ZD - 0-10V Dimming		40K – 4000K 50K – 5000K	Blank – No Add-on B – Battery Backup	Blank – No controls 5M – SmartStuff SmartBox 5MS – SmartStuff Microwave Motion Sensor M51 – Microwave Motion Sensor 120-277V L51 – PIR Motion Sensor 120V, 277V or 347V L51D – PIR Motion/Daylight Sensor 120V, 277V or 347V L54 – PIR Motion Sensor 240V or 480V

¹ Approximate lumen output. Actual performance may vary based on CCT, options selected and end use application ² Actual wattage may differ by +/- 10% ³ C - 120-347V is for Canada only

Field Installed Accessories

- QHB2WGUARD1 Wire Guard for 110W Model
- QHB2WGUARD2 Wire Guard for 130W-220W Models
- QHB2SMOUNT1 110W Surface Mount Kit
- QHB2SMOUNT2 130-220W Surface Mount Kit



QHB2SMOUNT1/QHB2SMOUNT2 Surface Mount Kit (Shown on QHB2UZDA250K)



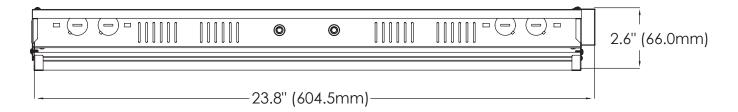


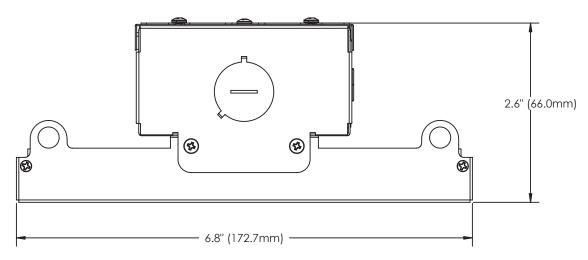




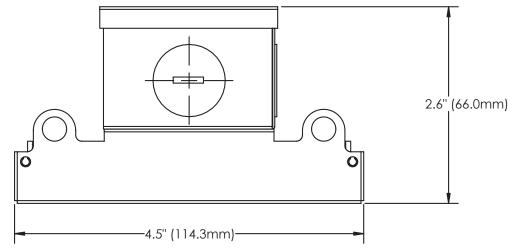
QTL Series High Bay - 2'

Wireline Dimensions





QHB2UZDE450K (WEIGHT: 5.84lbs), QHB2UZDA350K (WEIGHT: 6.94lbs) & QHB2UZDA450K (WEIGHT: 7.61lbs)



QHB2UZDA250K (WEIGHT: 4.85lbs)









QTL Series High Bay - 2'

Photometric Report

Spacing Criterion QHB2UZDE4xxK

Spacing Criterion (0-180)	1.22
Spacing Criterion (90-270)	1.22

QHB2UZDA4xxK

Spacing Criterion	(0-180)	1.22
Spacing Criterion	(90-270)	1.2

QHB2UZDA3xxK

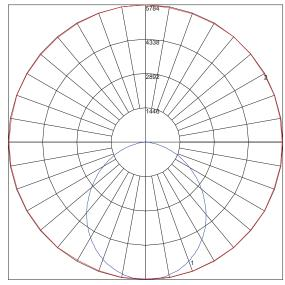
Spacing Criterion	(O-180)	1.24
Spacing Criterion	(90-270)	1.22

QHB2UZDA2xxK

Spacing Criterion	(O-18O)	1.22
Spacing Criterion	(90-270)	1.24

Based on photometric data for TCP Item # QHB2UZDA250K

Polar Graph



Maximum Candela = 5784.2 Located At Horizontal Angle = 90, Vertical Angle = 2 # 1 - Vertical Plane Through Horizontal Angles (90 - 270) [Through Max. Cd.] # 2 - Horizontal Cone Through Vertical Angle (2) [Through Max. Cd.]

Specifications and dimensions subject to change without notice.

Coefficients of Utilization – Zonal Cavity Method

Effective Floor Cavity Reflectance 0.20

RC		80		•		70				50			30			10		0
RW	70	50	30	10	70	50	30	10	50	30	10	50	30	10	50	30	10	0
0	118	118	118	118	115	115	115	115	110	110	110	105	105	105	100	100	100	98
1	108	104	100	96	106	101	98	94	97	94	91	92	90	87	88	86	84	82
2	99	91	84	79	96	89	83	78	85	80	75	81	77	73	78	74	71	69
3	90	80	72	66	88	78	71	65	75	69	64	72	67	62	69	65	61	59
4	83	71	63	56	80	70	62	55	67	60	54	64	58	53	62	57	52	50
5	76	64	55	48	74	62	54	48	60	53	47	58	52	47	56	50	46	44
6	71	57	49	42	69	56	48	42	54	47	42	52	46	41	51	45	40	38
7	65	52	44	38	64	51	43	37	50	42	37	48	41	36	46	40	36	34
8	61	48	39	34	59	47	39	33	45	38	33	44	37	33	43	37	32	30
9	57	44	36	30	56	43	35	30	42	35	30	41	34	30	39	34	29	27
10	54	40	33	28	52	40	32	27	39	32	27	38	31	27	37	31	27	25

Zonal Lumen Summary

		-	
Zone	Lumens	%Lamp	%Fixt
0-20	2091.37	N.A.	13.70
0-30	4392.26	N.A.	28.70
0-40	7081.78	N.A.	46.30
0-60	12047.92	N.A.	78.70
0-80	14652.39	N.A.	95.80
0-90	14922.37	N.A.	97.50
10-90	14377.93	N.A.	94.00
20-40	4990.42	N.A.	32.60
20-50	7660.38	N.A.	50.10
40-70	6640.53	N.A.	43.40
60-80	2604.47	N.A.	17.00
70-80	930.07	N.A.	6.10
80-90	269.98	N.A.	1.80
90-110	159.35	N.A.	1.00
90-120	224.87	N.A.	1.50
90-130	278.54	N.A.	1.80
90-150	349.58	N.A.	2.30
90-180	380.35	N.A.	2.50
110-180	221.00	N.A.	1.40
0-180	15302.72	N.A.	100.00

Total Luminaire Efficiency = N.A.%

Average Luminance candelas/square meter (cd/sq.m)

Angle In Degrees	Average 0-Deg	Average 45-Deg	Average 90-Deg
45	74205	66677	65051
55	67501	58054	55694
65	60232	47918	44695
75	52168	35229	30270
8.5	41658	16454	9197









QTL Series High Bay - 4'

Applications


The QTL Series High Bay family is a versatile solution for endless applications. With a lightweight extruded aluminum body and included mounting hardware, the QTL Series QHB by TCP is quick to install and will provide a long-lasting durable light source for years to come.

Features

- Lightweight, quick install construction
- Standard frosted lens for glare control
- No shadows for smooth, even lighting
- Damp location rated
- O-10V smooth, no flicker dimming
- Operating temperature: -4°F to 122°F
- 250W or 400W HID equivalent
- Long 50,000 hour rated life
- LED design provides wide beam spread and clean cutoff
- Optional battery backup or motion sensors available
- Includes 6-Foot power cord

Hardware Included

- 2 tong hangers
- 5' jack chains
- 6' pre-wired cord



Warranty

in manufacturing.

Five year limited warranty against defects

Installation

Listings

cULus Listed

RoHS Compliant

DLC 5.1 Standard

Before hanging installation, please consult your local ordinances and building codes.

Catalog Ordering Matrix Example: QHB4UZDA450K

QHB	4	U	ZD	A4	50K		
FAMILY	LENGTH	VOLTAGE ³	CONTROLS	LUMEN PACKAGE (Power) ^{1,2}	ССТ	FACTORY INSTALLED OPTIONS	FACTORY INSTALLED CONTROLS 4
QHB - QTL Series High Bay		U – 120-277V H – 347-480V C – 120-347V		B2 – 14,850L (110W) A4 – 30,500L (220W) A6 – 44,550L (330W) A8 – 60,000L (440W)			Blank – No controls 5M – SmartStuff SmartBox 5MS – SmartStuff Microwave Motion Sensor M51 – Microwave Motion Sensor 120-277V L51 – PIR Motion Sensor 120V, 277V or 347V L51D – PIR Motion/Daylight Sensor 120V, 277V or 347V L54 – PIR Motion Sensor 240V or 480V

Approximate lumen output. Actual performance may vary based on CCT, options selected and end use application

Field Installed Accessories

- QHB4WGUARD1 Wire Guard for 220W Model
- QHB4WGUARD2 Wire Guard for 330W-440W Models
- QHB4SMOUNT1 220W Surface Mount Kit
- QHB4SMOUNT2 330-440W Surface Mount Kit



QHB4SMOUNT1/QHB4SMOUNT2 Surface Mount Kit (Shown on QHB4UZDA450K)







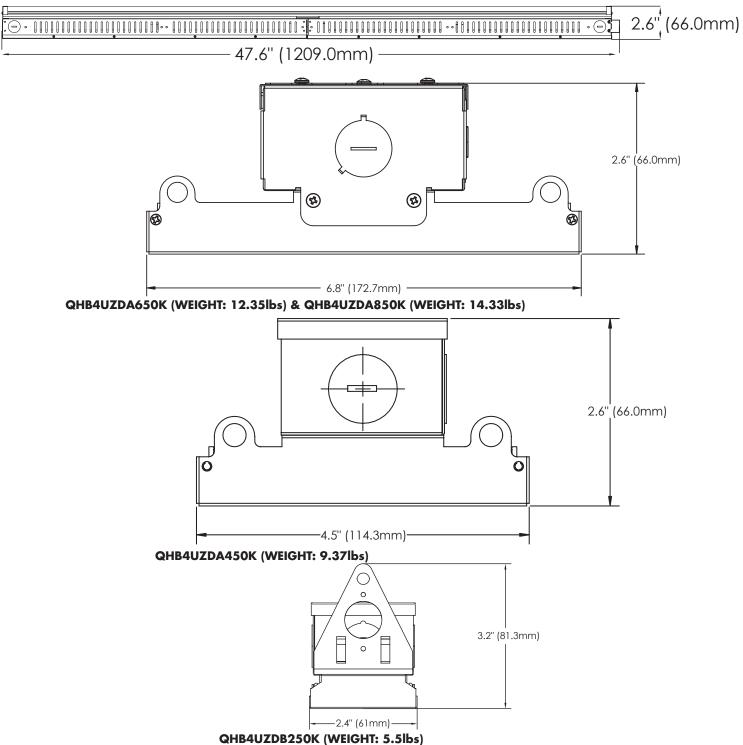
² Actual wattage may differ by +/- 10% ³ C - 120-347V is for Canada only

⁴ SMS and SM controls are coming soon for QHB4UZDB2**K. All other controls are not compatible on this model



QTL Series High Bay - 4'

Wireline Dimensions









QTL Series High Bay - 4'

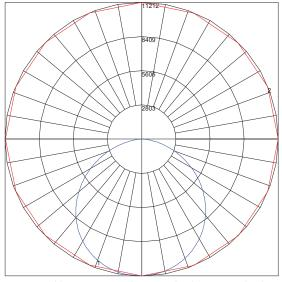
Photometric Report

Spacing Criterion

QHB4UZDA8XXK	
Spacing Criterion (0-180) Spacing Criterion (90-270)	1.18 1.28
QHB4UZDA6XXK	
Spacing Criterion (0-180) Spacing Criterion (90-270)	1.2 1.26
QHB4UZDA4XXK	
QI ID40LDA4///IX	
Spacing Criterion (0-180) Spacing Criterion (90-270)	1.24 1.26

Based on photometric data for TCP Item # QHB4UZDA450K

Polar Graph



Maximum Candela = 11211.84 Located At Horizontal Angle = 270, Vertical Angle = 1.5 # 1 - Vertical Plane Through Horizontal Angles (270 - 90) (Through Max. Cd.) # 2 - Horizontal Cone Through Vertical Angle (1.5) (Through Max. Cd.)

Coefficients of Utilization – Zonal Cavity Method

Effective Floor Cavity Reflectance 0.20

RC		80		,		70				50			30			10		0
RW	70	50	30	10	70	50	30	10	50	30	10	50	30	10	50	30	10	0
0	119	119	119	119	116	116	116	116	111	111	111	106	106	106	101	101	101	99
1	109	104	100	96	106	102	98	94	97	94	91	93	91	88	89	87	86	83
2	99	91	84	79	96	89	83	78	85	80	76	82	78	74	79	75	72	70
3	90	80	72	66	88	78	71	65	75	69	64	72	67	62	70	65	61	59
4	83	71	62	56	80	70	61	55	67	60	54	65	58	54	62	57	53	51
5	76	63	55	48	74	62	54	48	60	53	47	58	52	47	56	50	46	44
6	70	57	48	42	68	56	48	42	54	47	41	53	46	41	51	45	40	38
7	65	52	43	37	64	51	43	37	49	42	37	48	41	36	46	41	36	34
8	61	47	39	33	59	47	39	33	45	38	33	44	37	33	43	37	32	30
9	57	44	35	30	55	43	35	30	42	35	30	41	34	29	39	34	29	27
10	53	40	32	27	52	40	32	27	39	32	27	38	31	27	37	31	27	25

Zonal Lumen Summary

Zone	Lumens	%Lamp	%Fixt
0-20	4085.91	N.A.	13.40
0-30	8642.5	N.A.	28.30
0-40	14055.31	N.A.	46.00
0-60	24310.29	N.A.	79.50
0-80	29758.37	N.A.	97.30
0-90	30283.78	N.A.	99.10
10-90	29924.94	N.A.	95.60
20-40	9969.4	N.A.	32.60
20-50	15444.02	N.A.	50.50
40-70	13766.65	N.A.	45.00
60-80	5448.08	N.A.	17.80
70-80	1936.42	N.A.	6.30
80-90	525.41	N.A.	1.70
90-110	113.04	N.A.	0.40
90-120	162.41	N.A.	0.50
90-130	204.40	N.A.	0.70
90-150	262.56	N.A.	0.90
90-180	288.95	N.A.	0.90
110-180	175.90	N.A.	0.60
0-180	30582.73	N.A.	100.00

Total Luminaire Efficiency = N.A.%

Average Luminance candelas/square meter (cd/sq.m)

Angle In Degrees	Average 0-Deg	Average 45-Deg	Average 90-Deg
45	65018	60624	61094
55	59688	53883	54434
65	53476	45458	45280
75	45231	33546	32163
85	33780	15034	10786

Specifications and dimensions subject to change without notice.







TECHNOLOGY CAST IN A BEAUTIFUL LIGHT

For over 20 years, TCP has been designing, developing and delivering energy-efficient lighting into the market. Thanks to our cutting-edge technology and manufacturing expertise, we have shipped billions of high quality lighting products. With TCP, you can count on a lighting product that is designed to meet the needs of the market - that transforms your surroundings and envelopes you in warmth - lighting that generates beauty with every flip of the switch.

Sales:	Catalog Number:
Date:	Туре:
Model:	Notes:
Project:	TCD.
Rep:	TCP we know light.™