# **ACF**CEILING FAN HEATER







## THE SPACE-SAVER

Stelpro has the perfect space-saving solution for heating small entryways, hallways and lobbies: the sturdy, reliable ACF ceiling fan heater. Built to last, the ACF pushes heat downward so that it mixes with the cold air below. It can be surface mounted or recessed into conventional ceilings or recessed in suspended ceilings. Whether installed in an entryway or hallway, the ACF provides all the heat you need in an enclosed space.

### GRILLE WITH ROUNDED SIDES

DURABLE AND STYLISH

# THE PERFECT SOLUTION FOR ENTRYWAYS AND HALLWAYS

#### **CEILING MOUNTED**

PREVENTS VANDALISM

#### **MULTIPLE INSTALLATION OPTIONS**

CAN BE SURFACE MOUNTED OR RECESSED – OR RECESSED IN A SUSPENDED CEILING

# OPTIONAL DISCONNECT SWITCH AVAILABLE



#### IDEAL FOR:

entryway, hallway, corridor, office building

#### **COLORS**

- · standard: white, soft white
- Orora (optional): refer to www.stelpro.com/en-US/Orora)

#### **FINISH**

• epoxy-polyester powdercoat

#### **MANUFACTURING**

- 20-gauge steel cabinet and 18-gauge steel grille
- fan: 1 x 160 CFM (single unit) 2 x 160 CFM (double unit)
- thermal protection with automatic reset

#### **ELEMENT**

 nichrome element producing instant heat

#### CONTROL

- connection of multiple units to the same thermostat is possible with a relay kit without transformer (optional) and an external transformer (not provided)
- built-in thermostat (optional),
   3 control knobs included (white, soft white and black) for standard installation, without knob for tamperproof installation

### INSTALLATION

- ceiling
- recessed or surface mounted with surface adapter (optional)
- T-Bar adapter (optional)

#### WARRANTY

· three years



TECHNICAL SPECIFICATIONS								
WITHOUT CONTROL	BUILT-IN THERMOSTAT	240 V CONTROL	24 V CONTROL	POWER		VOLTAGE	MODEL	
CODE	CODE	CODE	CODE	WATTS	BTU/H	VOLTS	UNIT	
ACF1501	ACF1501T		ACF1501C24	1500	5119	120	SINGLE	
ACF1508	ACF1508T	ACF1508C	ACF1508C24	1500	5119	208	SINGLE	
ACF1502	ACF1502T	ACF1502C	ACF1502C24	1500/1125	5119/3839	240/208	SINGLE	
ACF1507	ACF1507T	ACF1507C	ACF1507C24	1500	5119	277	SINGLE	
	ACF1505CT	ACF1505C	ACF1505C24	1500	5119	480	SINGLE	
ACF2008	ACF2008T	ACF2008C	ACF2008C24	2000	6825	208	SINGLE	
ACF2002	ACF2002T	ACF2002C	ACF2002C24	2000/1500	6825/5119	240/208	SINGLE	
ACF2007	ACF2007T	ACF2007C	ACF2007C24	2000	6825	277	SINGLE	
	ACF2005CT	ACF2005C	ACF2005C24	2000	6825	480	SINGLE	
ACF3008	ACF3008T	ACF3008C	ACF3008C24	3000	10 238	208	SINGLE	
ACF3002	ACF3002T	ACF3002C	ACF3002C24	3000/2250	10 238/7679	240/208	SINGLE	
ACF3007	ACF3007T	ACF3007C	ACF3007C24	3000	10 238	277	SINGLE	
	ACF3005CT	ACF3005C	ACF3005C24	3000	10 238	480	SINGLE	
ACF4008*	ACF4008T*	ACF4008C*	ACF4008C24*	4000	13 651	208	SINGLE	
ACF4002*	ACF4002T*	ACF4002C*	ACF4002C24*	4000/3000	13 651/10 238	240/208	SINGLE	
ACF4007*	ACF4007T*	ACF4007C*	ACF4007C24*	4000	13 651	277	SINGLE	
	ACF4005CT*	ACF4005C*	ACF4005C24*	4000	13 651	480	SINGLE	
	ACF6008CT	ACF6008C	ACF6008C24	6000	20 476	208	DOUBLE	
	ACF6002T	ACF6002C	ACF6002C24	6000/4500	20 476/15 357	240/208	DOUBLE	
	ACF6007T	ACF6007C	ACF6007C24	6000	20 476	277	DOUBLE	
	ACF6005CT	ACF6005C	ACF6005C24	6000	20 476	480	DOUBLE	
	ACF8008CT	ACF8008C	ACF8008C24	8000	27 302	208	DOUBLE	
	ACF8002CT	ACF8002C	ACF8002C24	8000/6000	27 302/20 476	240/208	DOUBLE	
	ACF8007CT	ACF8007C	ACF8007C24	8000	27 302	277	DOUBLE	
	ACF8005CT	ACF8005C	ACF8005C24	8000	27 302	480	DOUBLE	

Add W for white or SW for soft white (consult the optional colors chart or contact your Stelpro representative for all other colors).

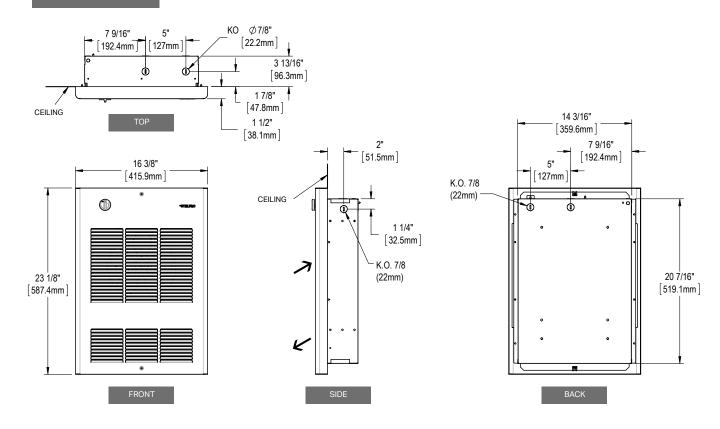
\* Dual wattage (4000/2000 W – 13 651/6825 BTU/H)
--- not available

ACCESSORIES						
PRODUCT	DESCRIPTION					
WFT1	built-in single pole thermostat [120 V - 600 V] (standard or tamper-proof)					
WFT2	built-in double pole thermostat [120 V – 600 V] (standard or tamper-proof)					
WFSA1*	surface adapter (single unit)					
WFSA2*	surface adapter (double unit)					
WFDIS-30*	disconnect switch kit 600 V/30 A, 2 poles					
WFDIS-40*	disconnect switch kit 600 V/40 A, 2 poles/3 poles					
WFDIS-60*	disconnect switch kit 600 V/60 A, 2 poles/3 poles					
CFTBA1*	T-Bar adapter (single unit)					
CFTBA2*	T-Bar adapter (double unit)					
WFC24RX*	relay kit without transformer 24 V					

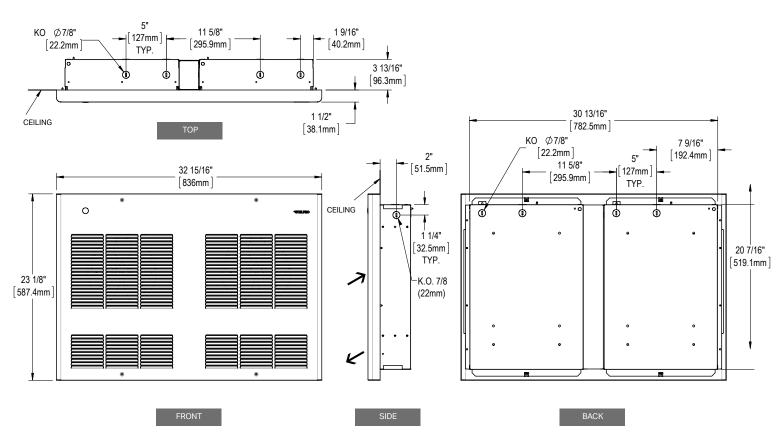
<sup>\*</sup> Add W for white or SW for soft white \* Factory installed


THROW DISTANCE AND HEAT RISE						
UNITS	THROW DISTANCE	HEAT RISE				
KW	FT	°F				
1.5	13'7"	30				
2	13'7"	40				
3	13'7"	59				
4	13'7"	79				
4.8	13'7"	95				
6	13'7"	59				
8	13'7"	79				
9	13'7"	59				
12	13'7"	79				

#### SINGLE UNIT



#### DOUBLE UNIT





Stelpro reserves the right to modify descriptions, manufacturing specifications or prices without prior notice. No returns accepted on optional-color products. For all the latest models and prices, please refer to our website at www.stelpro.com.