

ARCHITECTURAL FAN FORCED WALL HEATERS

CWH Series





CONTEMPORARY DESIGN

· Bar-stock grille designed to provide optimized airflow



TAMPER RESISTANCE

- Closely spaced louvers discourage insertion of foreign objects
- Tamper-proof thermostat with the range of 40° 90°F, adjustable with a narrow blade screw driver through the louvers



Uniform distribution of warmth

 Built-in fan delay switch energizes fan motor only after elements are heated, which prevents discharge of unheated air



SAFETY STANDARDS COMPLIANT

- Safety listed by Intertek (ETL) for use in the USA and Canada complying with ANSI/UL2021 and CSA C22.2, NO. 46 Safety Standards
- Manual reset thermal overheat protector disconnects power in the event of overheating due to accidental blockage
- · Backup end of life thermal fuse for additional safety



DURABILITY AND EASY MAINTENANCE

 All units have a permanently lubricated, totally enclosed fan motor, with rugged aluminum blade which creates long life and low maintenance, gently distributes warmth throughout the area

APPLICATIONS:

Commercial Buildings

Entryways

Hotels

Offices

Restaurants

Stores

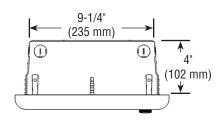
ZBL-QSWHO | 12-14 www.qmarkmep.com

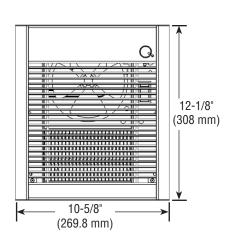
SELECTION CHART

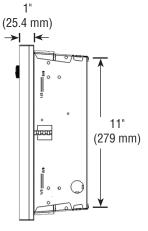
CATALOG NUMBER	VOLTS	AMPS	WATTS	BTU/HR.	WIRE SIZE
CWH1101DSAF CWH1151DSAF	100	8.4	1000	3413	14 0000
	120	4.2	500	1706	14 AWG
	120	12.5	1500	5120	12 AWG
		6.25	750	2560	12 AVVG
CWH1201DSAF	120	15	1800	6143	12 AWG
CWH1202DSAF	240	8.4	2000	6826	
		4.2	1000	3413	14 AWG
	208	7.3	1500	5120	14 AVVG
		3.61	750	2560	<u> </u>
CWH1207DSAF	277	7.3	2000	6826	
		3.61	1000	3413	14 AWG
	240	6.25	1500	5120	14 AVVG
		3.2	750	2560	
CWH1157DSAF	277	5.5	1500	5120	
		2.75	750	2560	14 AWG
	240	4.7	1125	3840	14 AVVG
		2.35	562	1920	
CWH1208DSAF	208	9.6	2000	6826	14 0000
		4.8	1000	3413	14 AWG
ATALOG NUMBER	DESCF	RIPTION			
WHSMAG	Surfac	e Mounting Frame (Accessor	v). Order separately, 12-1/	2"H x 10-3/8"Wx 4"D	


CATALOG NUMBER	DESCRIPTION	
CWHSMAG	Surface Mounting Frame (Accessory). Order separately. 12-1/2"H x 10-3/8"Wx 4"D	
CWHS1AG	1" Semi-recess Mounting Frame, 12-1/2"H x 10-3/8"W x 1"D	
CWHS2AG	2" Semi-recess Mounting Frame, 12-1/2"H x 10-3/8"W x 2"D	

DIMENSIONS









MOUNTING LIMITATIONS

- 1. Do not install heater closer than 4" from floor.
- 2. Do not install heater behind towel rack, behind door, in floor, in ceiling, in closet, or where air flow may be obstructed.
- 3. Requires 3 wires if remote thermostat is desired.



ZBL-QSWHO | 12-14 WWW.qmarkmep.coi