

PROJECT NAME:	CATALOG NUMBER:	

NOTES:_____FIXTURE SCHEDULE:___

Page: 1 of 7

LED SLIM AREA LIGHTS

AR SERIES





Fixture shown with Adjustable Wall Mount and Motion Sensor



100/145W Model



Fixture shown with Flexible Tilt Arm and Motion Sensor



200/310W Model



slot pattern



PRODUCT DESCRIPTION:

The LED Slim Area Lights deliver class-leading efficacy in a lightweight design that can be effortlessly applied to new and retrofit outdoor projects. Offered in lumen packages ranging from 7,700lm to over 40,000+lm, the AR Series achieves up to 158 lumens per watt while providing signicant long-term energy and maintenance cost savings.

FEATURES:

- CCT selectable between 3000K/4000K/5000K
- Replaces up to 1,000W MH equivalent
- Universal 120-277V dimming driver standard, 277-480V available
- Controls Ready simple plug and play Sensor Receptacle enables installation of c-Max, photocell, motion sensor/PC and future network controls without changing the fixture
- Meets ANSI 3G vibration standard for bridges and overpasses
- Comes with 41" 18/3 SO cord
- Trade Agreements Act (TAA) compliant product available -Contact MaxLite for details

MOUNTING:

- 7.5" Straight Arm¹, includes labor saving slot pattern which eliminates need to drill holes on most retrofits
- Trunnion Swivel
- 2-3/8" 3" OD Slipfitter Knuckle
- Flexible Tilt Arm¹, includes labor saving slot pattern which eliminates need to drill holes on most retrofits
- Adjustable Wall Mount

WARRANTY:

10-year standard warranty with labor allowance* (further details available at www.maxlite.com/warranties)

*Warranty Limitations: Product must be rated for the application per the Product Data Sheet (PDS); operated ≤16 hrs/day; in ambient of -29°F to 104°F. *Up to \$25/unit; labor allowances of up to \$500/unit available for purchase – contact MaxLite representative for details.

MODEL SELEC	Typical order example: AR60UT5-50BK							
AR				-				
FAMILY	NOMINAL WATTAGE	VOLTAGE	DISTRIBU- TION	-	сст	FINISH	MOUNTING	OPTIONS
AR= Area Light	60= 60W, 250W MH/HPS equivalent 75= 75W, 300W MH/HPS equivalent 100= 100W, 400W MH/HPS equivalent 145= 145W, 400W MH/HPS equivalent 200= 200W, 750W MH/HPS equivalent 310= 310W, 1,000W MH/HPS equivalent	U= 120-277V H= 277-480V	T3= Type III T4= Type IV T5= Type V	-	CS ² = CCT Selectable (3/4/5K)	B= Bronze Contact MaxLite for additional finishes	A= Straight Arm¹ K= 2-3/8" -3" OD Slipfitter Knuckle T= Trunnion Swivel F= Flexible (Adjust able) Arm¹ W= Adjustable Wall Mount	CR= Controls Ready (Order field installable c-Max control node separately) RPC= NEMA 3-pin receptacle (NEMA twist lock Photocell sold separately) PR7= NEMA 7-Pin receptable (control module sold separately)

NOTE:

1. Arm Mounts fit square poles, for round poles add a round pole adapter - see Accessories table.

² Based on CCT Selected and color mixing, all LEDs may not be activated



LED SLIM AREA LIGHTS AR SERIES

Page: 2 of 7

DLC PREMIUM LISTINGS

MODEL#	DLC ID#
AR60, T3	PC7U5Q3R
AR60, T4	PM79R3OT
AR60, T5	P3LDQEBP
AR75, T3	PN6EBZ0Q
AR75, T4	PFU2GBWZ
AR75, T5	PV1RC991

MODEL#	DLC ID#		
AR100, T3	PMR1F0BT		
AR100, T4	PUCKC89T		
AR100, T5	P4W71WQ2		
AR145, T3	PG46WKYG		
AR145, T4	PJ32ZMFD		
AR145, T5	PDCHQFHI		

MODEL#	DLC ID#		
AR200, T3	P72VJ33N		
AR200, T4	PIRHLN0X		
AR200, T5	P9H4BZS6		
AR310, T3	POWODT95		
AR310, T4	PXBCH4XH		
AR310, T5	PYRAGHCJ		

		ACCESSORIES	
MODEL#	ORDER CODE	DESCRIPTION	IMAGE
RPA3-B	106239	3" ROUND POLE ADAPTER, SLOTTED DRILL PATTERN, BRONZE	
RPA4-B	106240	4" ROUND POLE ADAPTER, SLOTTED DRILL PATTERN, BRONZE	47-4
RPA5-B	106241	5" ROUND POLE ADAPTER, SLOTTED DRILL PATTERN, BRONZE	
CN-RDPCB†	105569	C-MAX PHOTOCELL NODE ROUND, BRONZE, IP66, USED WITH CONTROLS READY FIXTURES	
CN-RDMSB†*	105566	C-MAX CONTROL NODE ROUND, PIR MOTION SENSOR/PHOTOCELL, BRONZE, IP66, USED WITH CONTROLS READY FIXTURES	
CN-REMOTE	105567	C-MAX REMOTE CONTROL, AT LEAST 1 PER PROJECT TO PROGRAM MOTION SENSOR (CN-RDMSB)	9000 9000 9000 9000 9000 9000 9000 900
AR-S-HS-GEN2-B	103658	HOUSE SIDE SHIELD FOR AR GEN 2 SERIES, BRONZE FINISH, FITS 60W/75W/100W/145W	4
AR-MAL-L-HS-B	1408946	HOUSE SIDE SHIELD, BRONZE FINISH, FITS 200/310W	
PCTL-UNV	105038	TWIST-LOCK ELECTRONIC PHOTOCONTROL 120/208/240/277V (USED WITH RPC OPTION, NOT C-MAX)	123
PCTL-HV	105866	TWIST-LOCK ELECTRONIC PHOTOCONTROL 480V (USED WITH RPC OPTION, NOT C-MAX)	
MLRTLPCRSP	96268	SHORTING CAP FOR NEMA TWIST LOCK PHOTOCELL RECEPTACLE (3, 5 OR 7 PIN)	
NN-RDB**	105897	NETWORK NODE ROUND, BRONZE"	
NN-RDMPB**	108255	NETWORK NODE ROUND, PIR MOTION SENSOR, PHOTOCELL, BRONZE**	
NN-RDW**	106391	NETWORK NODE ROUND, WHITE**	
NN-RDMSW**	105905	NETWORK NODE ROUND, PIR MOTION SENSOR, DAYLIGHT HARVESTING, WHITE**	

[†] Requires 1.5M Allen wrench

PLM577 - DLC Revised: 05/18/22 MaxLite

^{*} Requires at least 1 remote control (CN-REMOTE) per project to program

^{**} Requies c-Max App



LED SLIM AREA LIGHTS AR SERIES

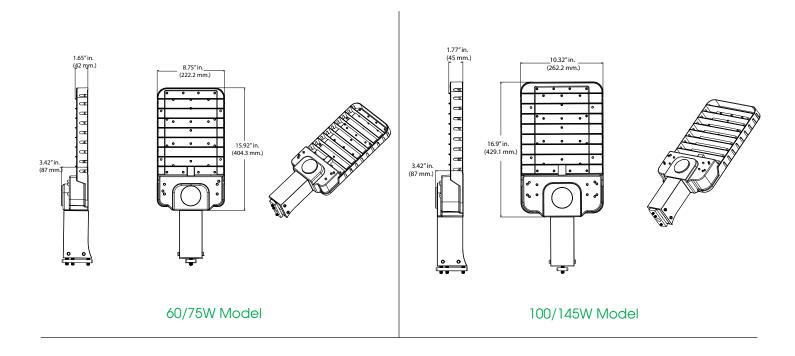
Page: 3 of 7

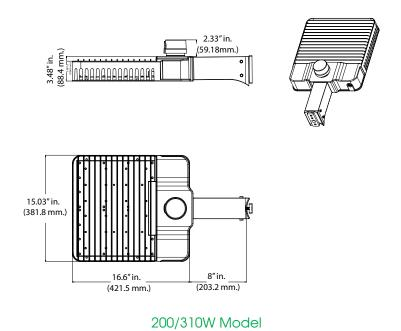
SPECIFICATIONS		AR60	AR75	AR100	AR145	AR200	AR310	
SPECIFICATION				DET	AILS			
Nominal Wattage (W	/)	60	75	100	145	200	310	
ССТ		Selectable between 3000K, 4000K or 5000K						
CRI		≥70						
Lumens Type III		8,050-8,800	9,950-10,900	13,500-14,780	19,170-20,950	27,600-30,190	40,350-44,100	
	ЗК	B1-U0-G2	B2-U0-G2	B2-U0-G2	B3-U0-G3	B3-U0-G3	B3-U0-G4	
BUG Rating	4K	B2-U0-G2	B2-U0-G2	B2-U0-G3	B3-U0-G3	B3-U0-G4	B4-U0-G4	
	5K	B1-U0-G2	B2-U0-G2	B2-U0-G3	B3-U0-G3	B3-U0-G3	B3-U0-G4	
Lumens Type IV		7,900-8,650	9,790-10,700	13,270-14,500	18,800-20,550	27,100-29,650	39,600-43,350	
	ЗК	B1-U0-G2	B1-U0-G2	B2-U0-G3	B2-U0-G3	B3-U0-G4	B3-U0-G5	
BUG Rating	4K	B1-U0-G2	B2-U0-G2	B2-U0-G3	B3-U0-G3	B3-U0-G5	B3-U0-G5	
	5K	B1-U0-G2	B1-U0-G2	B2-U0-G3	B2-U0-G3	B3-U0-G5	B3-U0-G5	
Lumens Type V		8,190-8,950	10,140-11,050	13,750-15,050	19,500-21,340	28,100-30,730	41,090-44,940	
	ЗК	B3-U0-G1	B3-U0-G2	B4-U0-G2	B4-U0-G2	B5-U0-G3	B5-U0-G4	
BUG Rating	4K	B3-U0-G2	B3-U0-G2	B4-U0-G2	B4-U0-G2	B5-U0-G3	B5-U0-G4	
	5K	B3-U0-G1	B3-U0-G2	B4-U0-G2	B4-U0-G2	B5-U0-G3	B5-U0-G4	
Efficacy (lm/W)		126-149	130-154	130-153	130-154	134-158	133-157	
Dimming		0-10V and High-end trim						
Power Factor		≥0.90						
Input Voltage		120-277V, 277-480V option						
Surge Protection		Standard: 120-277V 10kV, 277-480V 20kA; Special order for 120-277V 20kA						
Housing		Die Cast Aluminum with corrosion resistant powder coat finish						
Lens		Impact resistant, UV stabilized Polycarbonate						
Mounting		Die Cast Aluminum: Straight and Flexible Arm, Slip Fitter, Trunnion or Adjustable Wall						
Weight (lbs)		6.81	7.56*	9.1*	9.52*	20.83*	22.75*	
EPA (sq ft) 0° (Horizontal) / 90° (Vertical)		0.43/1.34)/2.26	
Operating Temperat	ure	-40°F to 104°F (-40°C to 40°C)						
Listings		FCC, cULus, RoHS, T24 Compliant, ANSI 3G Vibration (Bridges and Overpasses)						
Environment		IP65, WL						
Warranty		10 Years						

^{*}Includes pole mount Arm or Slip Fitter
**Based on CCT Selected and color mixing, all LEDs may not be activated

Page: 4 of 7

DIMENSIONS:





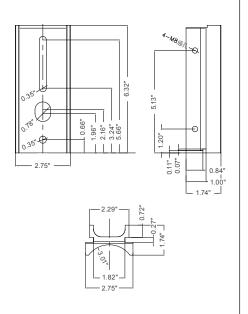


LED SLIM AREA LIGHTS

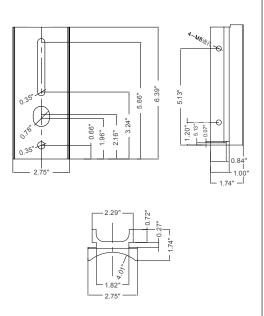
AR SERIES

Page: 5 of 7

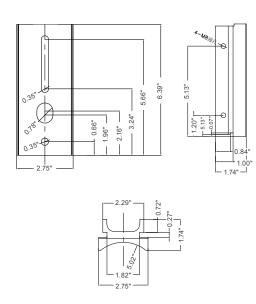
MOUNTING:



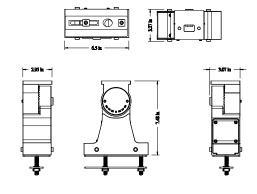
Round Pole Adapter (RPA) 3"



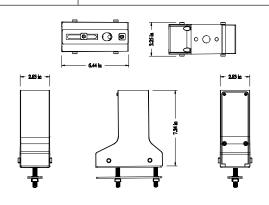
Round Pole Adapter (RPA) 4"



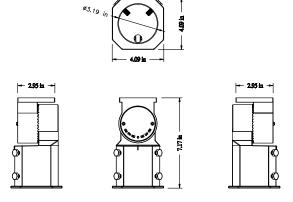
Round Pole Adapter (RPA) 5"



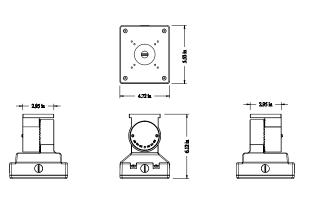
Adjustable Square Arm



Fixed Square Arm



Slipfitter Arm (fits 2 3/8"-3" OD)



Adjustable Wall Mount



LED SLIM AREA LIGHTS

AR SERIES

Page: 6 of 7

ISOFOOTCANDLE:

Each gridline represents one mounting height.

For mounting heights other than noted multiply FC by the below factor.

Factor= (Chart's Mtg Height)² (Actual Mtg Height)²

LEGEND

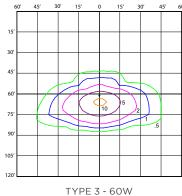
0.5 fc

1 fc

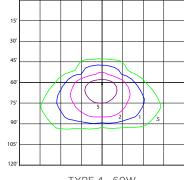
2 fc

5 fc

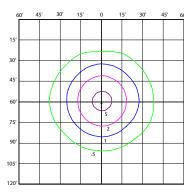
10 fc



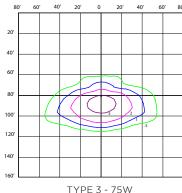
TYPE 3 - 60W 15' MOUNTING HEIGHT



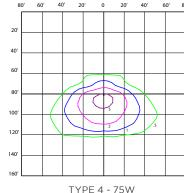
TYPE 4 - 60W 15' MOUNTING HEIGHT



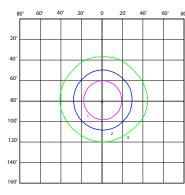
TYPE 5 - 60W 15' MOUNTING HEIGHT



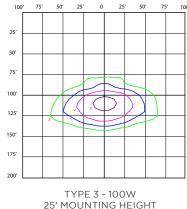
20' MOUNTING HEIGHT

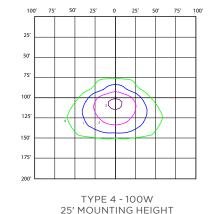


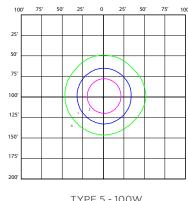
TYPE 4 - 75W 20' MOUNTING HEIGHT



TYPE 5 - 75W 20' MOUNTING HEIGHT







TYPE 5 - 100W 25' MOUNTING HEIGHT



LED SLIM AREA LIGHTS

AR SERIES

Page: 7 of 7

