

PROJECT NAME:

NOTES:

CATALOG NUMBER:

FIXTURE SCHEDULE:

Page: 1 of 7



MODEL SELECTION		Typical order example: AR60UT5-50BK						
AR				-				
FAMILY	NOMINAL WATTAGE	VOLTAGE	DISTRIBU- TION	-	сст	FINISH	MOUNTING	OPTIONS
AR= Area Light	60= 60W, 250W MH/HPS equivalent 75= 75W, 300W MH/HPS equivalent 100= 100W, 400W MH/HPS equivalent 145= 145W, 400W MH/HPS equivalent 200= 200W, 750W MH/HPS equivalent 310= 310W, 1,000W MH/HPS equivalent	U= 120-277V H= 277-480V	T3= Type III T4= Type IV T5= Type V	-	CS= CCT Selectable (3/4/5K)	B= Bronze Contact MaxLite for additional finishes	 A= Straight Arm¹ K= 2-3/8" -3" OD Slipfitter Knuckle T= Trunnion Swivel F= Flexible (Adjust able) Arm¹ W= Adjustable Wall Mount 	 CR= Controls Ready (Order field installable c-Max control node separately) RPC³= NEMA 3-pin receptacle (NEMA twist lock Photocell sold separately) PR7³= NEMA 7-Pin receptable (control module sold separately)

NOTE:

^{1.} Arm Mounts fit square poles, for round poles add a round pole adapter - see Accessories table.

² Based on CCT Selected and color mixing, all LEDs may not be activated ³ Twist lock controls ordered separately. c-MAX compatibility disabled when PR7 option is chosen.





DLC PREMIUM LISTINGS

MODEL #	DLC ID #	MODEL #	DLC ID #	MODEL #	DLC ID #
AR60, T3	PC7U5Q3R	AR100, T3	PMR1F0BT	AR200, T3	P72VJ33N
AR60, T4	PM79R3OT	AR100, T4	PUCKC89T	AR200, T4	PIRHLNOX
AR60, T5	P3LDQEBP	AR100, T5	P4W71WQ2	AR200, T5	P9H4BZS6
AR75, T3	PN6EBZ0Q	AR145, T3	PG46WKYG	AR310, T3	POWODT95
AR75, T4	PFU2GBWZ	AR145, T4	PJ32ZMFD	AR310, T4	PXBCH4XH
AR75, T5	PV1RC991	AR145, T5	PDCHQFHI	AR310, T5	PYRAGHCJ

		ACCESSORIES	
MODEL #	ORDER CODE	DESCRIPTION	IMAGE
RPA3-B	106239	3" ROUND POLE ADAPTER, SLOTTED DRILL PATTERN, BRONZE	
RPA4-B	106240	4" ROUND POLE ADAPTER, SLOTTED DRILL PATTERN, BRONZE	
RPA5-B	106241	5" ROUND POLE ADAPTER, SLOTTED DRILL PATTERN, BRONZE	R
CN-RDPCB†	105569	C-MAX PHOTOCELL NODE ROUND, BRONZE, IP66, USED WITH CONTROLS READY FIXTURES	
CN-RDMSB†*	105566	C-MAX CONTROL NODE ROUND, PIR MOTION SENSOR/PHOTOCELL, BRONZE, IP66, USED WITH CONTROLS READY FIXTURES	
CN-REMOTE	105567	C-MAX REMOTE CONTROL, AT LEAST 1 PER PROJECT TO PROGRAM MOTION SENSOR (CN-RDMSB)	
AR-S-HS-GEN2-B	103658	HOUSE SIDE SHIELD FOR AR GEN 2 SERIES, BRONZE FINISH, FITS 60W/75W/100W/145W	
AR-MAL-L-HS-B	1408946	HOUSE SIDE SHIELD, BRONZE FINISH, FITS 200/310W	
PCTL-UNV	105038	TWIST-LOCK ELECTRONIC PHOTOCONTROL 120/208/240/277V (USED WITH RPC OPTION, NOT C-MAX)	12
PCTL-HV	105866	TWIST-LOCK ELECTRONIC PHOTOCONTROL 480V (USED WITH RPC OPTION, NOT C-MAX)	aus aus
MLRTLPCRSP	96268	SHORTING CAP FOR NEMA TWIST LOCK PHOTOCELL RECEPTACLE (3, 5 OR 7 PIN)	T
NN-RDB**	105897	NETWORK NODE ROUND, BRONZE"	
NN-RDMPB**	108255	NETWORK NODE ROUND, PIR MOTION SENSOR, PHOTOCELL, BRONZE**	
NN-RDW**	106391	NETWORK NODE ROUND, WHITE**	\bigcirc
NN-RDMSW**	105905	NETWORK NODE ROUND, PIR MOTION SENSOR, DAYLIGHT HARVESTING, WHITE**	

† Requires 1.5M Allen wrench

* Requires at least 1 remote control (CN-REMOTE) per project to program ** Requies c-Max App





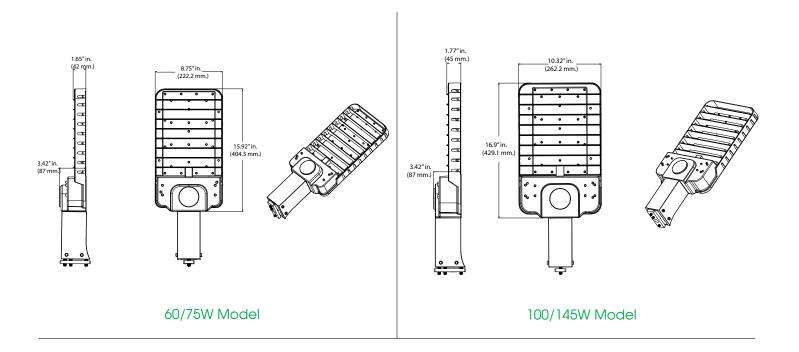
SPECIFICATIONS		AR60	AR75	AR100	AR145	AR200	AR310		
SPECIFICATION		DETAILS							
Nominal Wattage (W)		60	75	100	145	200	310		
ССТ		Selectable between 3000K, 4000K or 5000K							
CRI				2	70				
Lumens Type III		8,050-8,800	9,950-10,900	13,500-14,780	19,170-20,950	27,600-30,190	40,350-44,100		
	ЗK	B1-U0-G2	B2-U0-G2	B2-U0-G2	B3-U0-G3	B3-U0-G3	B3-U0-G4		
BUG Rating	4K	B2-U0-G2	B2-U0-G2	B2-U0-G3	B3-U0-G3	B3-U0-G4	B4-U0-G4		
	5K	B1-U0-G2	B2-U0-G2	B2-U0-G3	B3-U0-G3	B3-U0-G3	B3-U0-G4		
Lumens Type IV		7,900-8,650	9,790-10,700	13,270-14,500	18,800-20,550	27,100-29,650	39,600-43,350		
	ЗK	B1-U0-G2	B1-U0-G2	B2-U0-G3	B2-U0-G3	B3-U0-G4	B3-U0-G5		
BUG Rating	4K	B1-U0-G2	B2-U0-G2	B2-U0-G3 B3-U0-G3		B3-U0-G5	B3-U0-G5		
	5K	B1-U0-G2	B1-U0-G2	B2-U0-G3	B2-U0-G3	B3-U0-G5	B3-U0-G5		
Lumens Type V		8,190-8,950	10,140-11,050	13,750-15,050	19,500-21,340	28,100-30,730	41,090-44,940		
	ЗK	B3-U0-G1	B3-U0-G2	B4-U0-G2	B4-U0-G2	B5-U0-G3	B5-U0-G4		
BUG Rating	4K	B3-U0-G2	B3-U0-G2	B4-U0-G2	B4-U0-G2	B5-U0-G3	B5-U0-G4		
	5K	B3-U0-G1	B3-U0-G2	B4-U0-G2	B4-U0-G2	B5-U0-G3	B5-U0-G4		
Efficacy (Im/W)		126-149	130-154	130-153	130-154	134-158	133-157		
Dimming		0-10V and High-end trim							
Power Factor		≥0.90							
Input Voltage		120-277V, 277-480V option							
Surge Protection		Standard: 120-277V 10kV; Special order option 20kA available							
Housing		Die Cast Aluminum with corrosion resistant powder coat finish							
Lens		Impact resistant, UV stabilized Polycarbonate							
Mounting		Die Cast Aluminum: Straight and Flexible Arm, Slip Fitter, Trunnion or Adjustable Wall							
Weight (Ibs)		6.81	7.56*	9.1*	9.52*	20.83*	22.75*		
EPA (sq ft) 0° (Horizontal) / 90° (Vertical)		0.43	3/1.34	0.43	/1.64	0.49/2.26			
Operating Temperature		-40°F to 104°F (-40°C to 40°C)							
Listings		FCC, cULus, RoHS, T24 Compliant, ANSI 3G Vibration (Bridges and Overpasses)							
Environment		IP65, WL							
Warranty		10 Years							

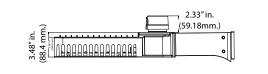
*Includes pole mount Arm or Slip Fitter **Based on CCT Selected and color mixing, all LEDs may not be activated

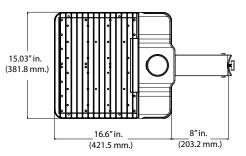


Page: 4 of 7

DIMENSIONS:







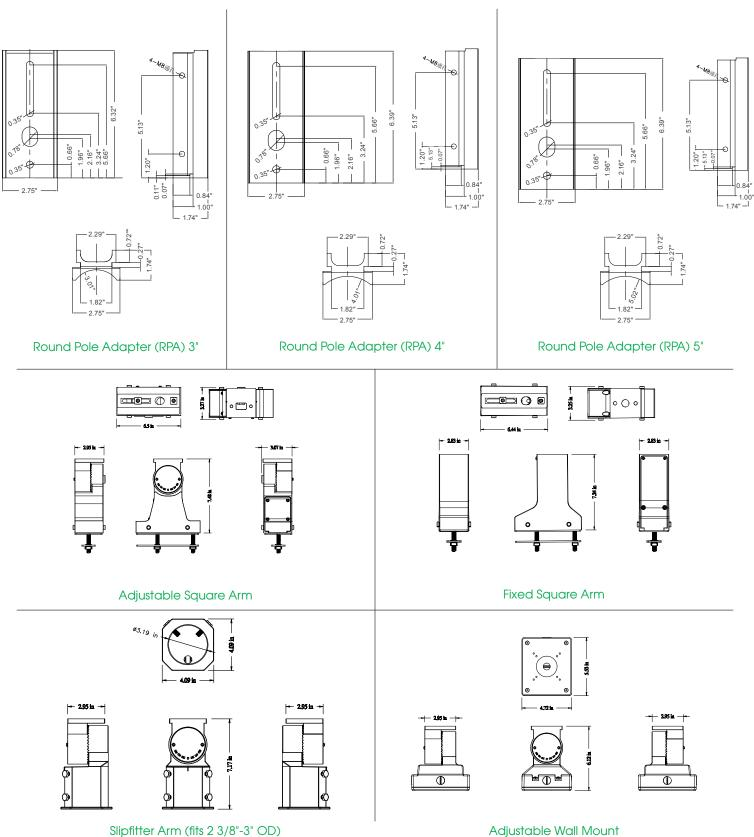
200/310W Model





Page: 5 of 7

MOUNTING:





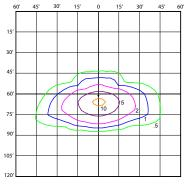
ISOFOOTCANDLE:

Each gridline represents one mounting height.


For mounting heights other than noted multiply FC by the below factor.

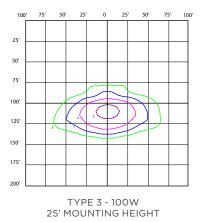
(Chart's Mtg Height)² Factor= (Actual Mtg Height)²







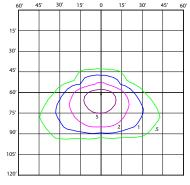




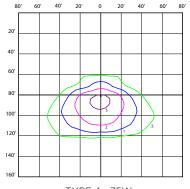
LEGEND



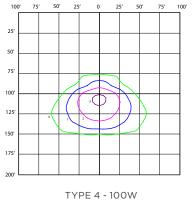
10 fc



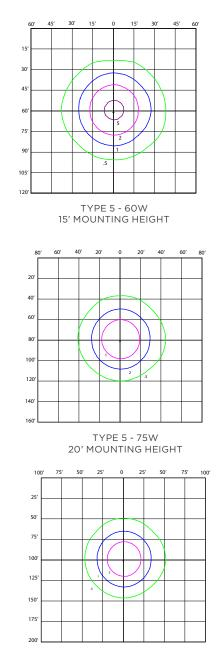
TYPE 4 - 60W 15' MOUNTING HEIGHT



TYPE 4 - 75W 20' MOUNTING HEIGHT



25' MOUNTING HEIGHT

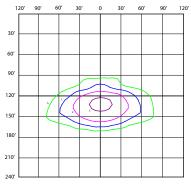




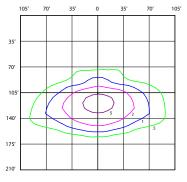
Page: 6 of 7



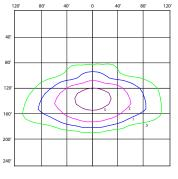
Page: 7 of 7



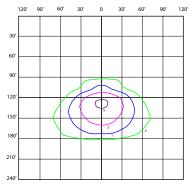
TYPE 3 - 145W 30' MOUNTING HEIGHT



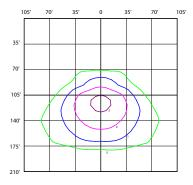
TYPE 3 - 200W 35' MOUNTING HEIGHT



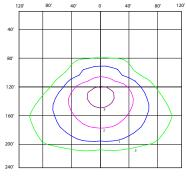
TYPE 3 - 310W 40' MOUNTING HEIGHT



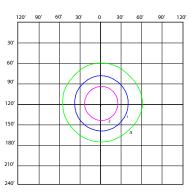
TYPE 4 - 145W 30' MOUNTING HEIGHT



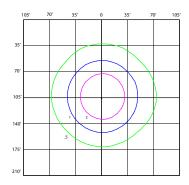
TYPE 4 - 200W 35' MOUNTING HEIGHT



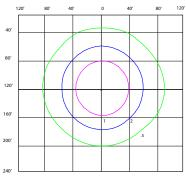
TYPE 4 - 310W 40' MOUNTING HEIGHT



TYPE 5 - 145W 30' MOUNTING HEIGHT



TYPE 5 - 200W 35' MOUNTING HEIGHT



TYPE 5 - 310W 40' MOUNTING HEIGHT

