

PROJECT NAME:

CATALOG NUMBER:

FIXTURE SCHEDULE:\_

Page: 1 of 3

# **LED T5** SINGLE-ENDED/ DOUBLE-ENDED POWER COATED GLASS SERIES UL TYPE-B



#### **PRODUCT DESCRIPTION:**

Offering the versatility of single or double ended wiring options in one product SKU, this LED UL Type-B T5 lamp is an easy retrofit into most common linear fluorescent fixtures with shunted or non-shunted lamp holders (see re-lamping examples provided). In addition to flexible installation features that save installers time and money, the SingleEnded/ Double-Ended LED T5 lamp consumes up to 50% less energy than standard fluorescent tubes, providing facilities with long-term operational savings.

www.maxlite.com/warranties) Product may be eligible for a warranty

extension to 10 years, for an additional fee. Contact MaxLite for details.

5-year standard warranty (further details available at



WARRANTY:

#### **FEATURES:**

- Ballast Bypass (UL Type-B)
- Shatterproof coated glass

#### **LISTINGS:**

• UL listed for Dry/Damp Locations

#### **ORDER STRUCTURE**

FAMILY	WATTAGE	LAMP TYPE	OPERATION	LENGTH	COLOR TEMPERATURE
<b>L=</b> LED Linear	<b>12=</b> 12W	<b>T5=</b> T5	<b>DE=</b> Single-Ended/Double- Ended Power	<b>2=</b> 2ft	<b>35=</b> 3500K <b>40=</b> 4000K <b>50=</b> 5000K
	<b>16=</b> 16W	-		<b>3=</b> 3ft	
	<b>131</b> = 13W <b>25=</b> 25W			<b>4=</b> 4ft	

NOTES:

<sup>1</sup> DLC applies to 13W and 25W models only.

#### **STOCKED ITEMS:**

ORDER CODE	LENGTH	MODEL NUMBER		ORDER CODE	LENGTH	MODEL NUMBER	DLC PRODUCT ID
105045	2ft	L12T5DE235-CG		105051	4ft	L13T5DE435-CG	PL86SS7GXCP2
105046	2ft	L12T5DE240-CG		105052	4ft	L13T5DE440-CG	PLWCPBD0PMXQ
105047	2ft	L12T5DE250-CG		105053	4ft	L13T5DE450-CG	PLSF4R5LEQ6S
105048	3ft	L16T5DE335-CG		105054	4ft	L25T5DE435-CG	PL2VTV09DCUV
105049	3ft	L16T5DE340-CG		105055	4ft	L25T5DE440-CG	PLT95146UQXH
105050	3ft	L16T5DE350-CG		105056	4ft	L25T5DE450-CG	PLPJFCR2HH34





\_\_\_\_\_FIXTURE SCHEDULE:\_\_\_\_\_

Page: 2 of 3

### **SPECIFICATIONS:**

ITEM	L12T5DE2xx-CG	L13T5DE4xx-CG	L16T5DE3xx-CG	L25T5DE4xx-CG	
NOMINAL WATTAGE (W)	12W	13W	16W	25W	
LUMENS (LM)	1500-1600 lm	1600-1700 lm	2000-2100 lm	3400-3500 lm	
EQUIVALENCY	24W T5HO	28W T5HE	39W T5HO	54W T5HO	
EFFICACY (LM/W)	125/133 lm/W	123-131 lm/W	125/131lm/W	136-140 lm/W	
BEAM ANGLE	>280°				
CRI	≥80				
ССТ (К)	3500K, 4000K, 5000K				
L70 LIFETIME ( HRS)	≥50,000 Hrs				
VOLTAGE	120-277V				
POWER FACTOR	≥0.90				
OPERATING TEMPERATURE	-4°F to 113°F (-20°C to 45°C)				
LISTINGS	cULus, ETL Sanitation, FCC, RoHS Compliant				
QUALIFICATION - DESIGNLIGHTS CONSORTIUM	-	DLC Standard	-	DLC Standard	
ENVIRONMENT	UL listed for Dry/Damp Locations				
WARRANTY	5 Year Warranty				

#### **ACCESSORIES:**

ORDER CODE	MODEL NO	DESCRIPTION	PRODUCT IMAGE
103546	T8B-BBU	BATTERY BACK UP FOR TYPE B LINEAR	
14098784	G5KIT1	1-LAMP WIRING HARNESS FOR LED T5 - BYPASS UL TYPE-B	
14098785	G5KIT2	2-LAMP WIRING HARNESS FOR LED T5 - BYPASS UL TYPE-B	2000 AM
14098786	G5KIT4	4-LAMP WIRING HARNESS FOR LED T5 - BYPASS UL TYPE-B	
14098787	G5KIT6	6-LAMP WIRING HARNESS FOR LED T5 - BYPASS UL TYPE-B	

\*When using the wiring harness accessory, the installation will be single ended



PROJECT NAME:

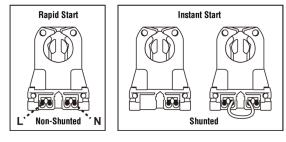
CATALOG NUMBER:

FIXTURE SCHEDULE:

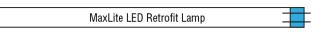
Page: 3 of 3

## WIRING DIAGRAM SINGLE-ENDED CONNECTION

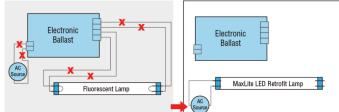
#### NON-SHUNTED & SHUNTED LAMP HOLDER



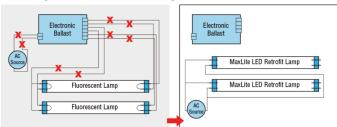
## SINGLE-ENDED CONNECTION



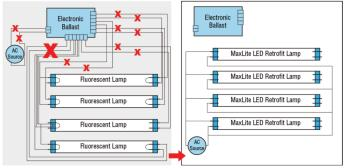
## RETROFIT WITH 1 LAMP



# RETROFIT WITH 2 LAMPS

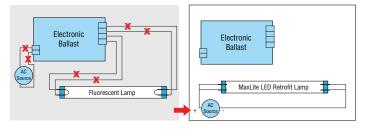


## RETROFIT WITH 3/4 LAMPS



## WIRING DIAGRAM DOUBLE-ENDED CONNECTION

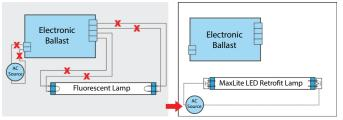
## RELAMPING EXAMPLE



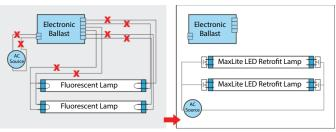
## DOUBLE-ENDED CONNECTION



## RETROFIT WITH 1 LAMP



# RETROFIT WITH 2 LAMPS



## RETROFIT WITH 3/4 LAMPS

