

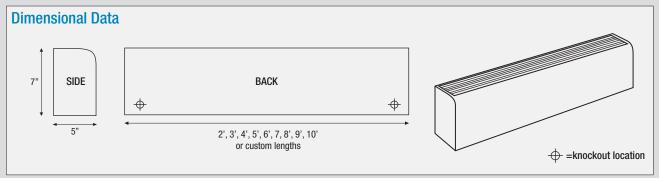
Hydronic Draft Barrier HLB Series



- Bottom intake, top discharge HLBT
- Front intake, top discharge HLBF
- 12GA extruded aluminum front & back
- Snap fit 2 piece construction
- Painted and anodized finishes
- Valve compartments are 6" or 12"
- 3/4" and 1" copper tubes available
- 400 to 1000 BTUH ratings (per foot)LB is 5"W x 7"H
- Multiple sections on one common back
- 1/4" pencil proof discharge grill
- Aluminum fins for quick heat
 - 1-year limited warranty

The HLB Series Hot Water Draft Barrier

MODEL HLB residential/commercial hydronic baseboards offers superior performance, beauty and versatility that is combined with strength and durability. Softline baseboard provides a gentle curtain of warmth along cold outside walls. No drafts and no cold spots. It is ideal for residential, apartment and commercial applications. Painting after installation does not affect the operation. The heavy gauge back plate design assures perfect alignment of the enclosure, and holds the front panel firmly in place. The unique patented heating element for models HLB are available in 3/4" and 1/2" copper tube sizes. HLB baseboard is available completely factory assembled, in coded cartons, in lengths of 2 through 10 feet. Model HLB is available in seven standard colors. Anodized finishes are also available.



Smooth back available when pedestal mounted and back can be seen.

Engineering Specifications

Design draft barriers shall be 7" high and 5" wide. The front cover shall be one piece 12 gauge aluminum construction suitable for architectural, commercial and industrial use, with 1/4" pencil proof top discharge. The one piece cover shall be extruded aluminum for maximum strength and shall be available in lengths to 12". The front cover shall snap fit to the 12 gauge back cover with no screw heads or assembly fasteners. The 12 gauge back cover shall be suitable for mullion to mullion mounting. Standard painted finishes shall be provided.

Element: Heat sections from 2' to 10' are available. Furnish and install model emb or slt type heating element. The element shall be manufactured with 1/2", 3/4" and 1" nominal copper tubing with .010" thick aluminum fins, having full collars for uniform spacing and optimum thermal contact. Fins shall be mechanically bonded to the copper tube. One end of each element shall be expanded to accept the unexpanded end of another tube without coupling. **Element mount bracket:** Element bracket is constructed of 16 gauge galvanized steel and are mounted to the backplate for noiseless expansion of element. Designed for easy installation into pre-punched mounting holes.

Elements are supplied with nylon brackets for noiseless expansion.

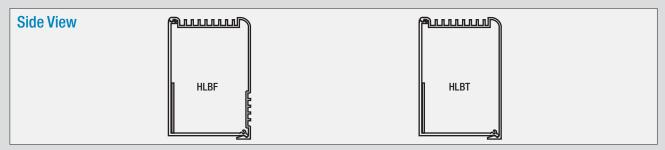
Installation features: Model HLB construction allows simple, snap-fit installation. The back plate which houses the heating element assembly is simply attached to the wall surface at the desired height and the front cover enclosure is then snapped into place.

Pedestal features: Model HLBT-PD, HLBF-PD, HSBST-PD shall have 2" adjustable pedestals and the heater back will be painted to match the front cover. 1" of adjustment is available on the cast iron pedestal.

Pedestal quantities: 2 on 1', 2', 3', 4', 5', 6' / 3 on 7', 8', 9', 10'



Hydronic Draft Barrier HLB Series



Ordering Information

FRONT INTAKE		BOTTOM INTAKE		
MODEL	UPC	MODEL	UPC	LENGTH
HLBF-2	32516	HLBT-2	32551	2'
HLBF-3	32517	HLBT-3	32552	3'
HLBF-4	32518	HLBT-4	32553	4'
HLBF-5	32519	HLBT-5	32554	5'
HLBF-6	32520	HLBT-6	32555	6'
HLBF-7	32521	HLBT-7	32556	7'
HLBF-8	32522	HLBT-8	32557	8'
HLBF-9	32523	HLBT-9	32558	9'
HLBF-10	32524	HLBT-10	32559	10'

Louvers on blank sections not punched unless otherwise spec.

Add suffix -pd to catalog number for pedestal style heater. Pedestals can be field mounted.

All valve compartments are 6" or 12" long. Price is the same for 6" or 12". Dimensions shown on inside and outside corners are wall dimensions.

Anodize finishes available, consult factory. Finished backs are available.

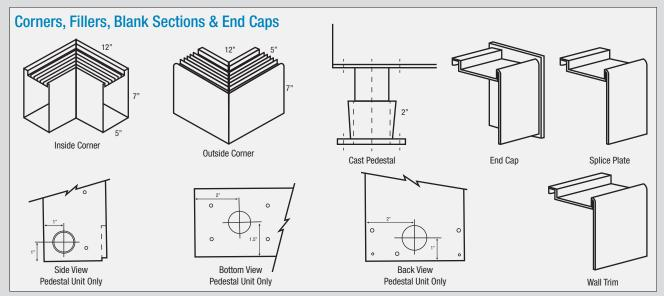
Units are furnished with factory installed element support.

Accessories

FRONT INTAKE		BOTTOM INTAKE			
MODEL	UPC	MODEL	UPC	DESCRIPTION	LENGTH
HLBF-IC	32525	HLBT-IC	32560	INSIDE CORNER	6"
HLBF-OC	32526	HLBT-OC	32561	OUTSIDE CORNER	6"
HLBF-SP	32528	HLBT-SP	32563	SPLICE PLATE	2"
HLBF-WT	32529	HLBF-WT	32564	WALL TRIM	4"
HLBF-VC	32530	HLBT-VC	32565	VALVE COMPANTMENT	12"
HLBF-EC	32527	HLBT-EC	32562	END CAP (SPECIFY RT OR LT)	
HLB-MESH	32531			1/4" WIREMESH UNDER DISCHARGE GRILL	
HSB-PD	32515			PEDESTALS	

Elements (Sold Separately)

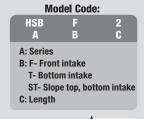
MODEL	UPC	DESCRIPTION	LENGTH
HSLT-3/4"	32534	3/4" COPPER TUBE FINNED ELEMENT	2'-10'
HSLT-1"	32535	1" COPPER TUBE FINNED ELEMENT	7-10'





Hydronic Draft Barrier HSB Series





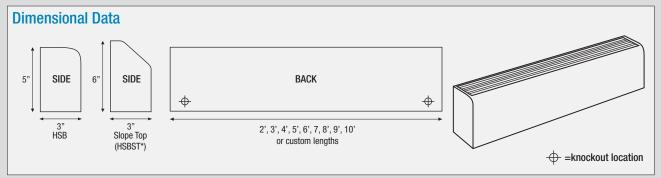


• 1/4" pencil proof discharge grill

- Bottom intake, top discharge HSBT
- Front intake, top discharge HSBF
- Slope top, bottom intake HSBST (12GA)
- 14GA extruded aluminum front & back
- Snap fit 2 piece construction
- Valve compartments are 6" or 12"
- 3/4" and 1" copper tubes available
 - Multiple sections on one common back
- 400 to 1000 BTUH ratings (per foot)
 1-year limited warranty

The HSB Series Hot Water Draft Barrier

MODEL HSB residential/commercial hydronic baseboards offers superior performance, beauty and versatility that is combined with strength and durability. Softline baseboard provides a gentle curtain of warmth along cold outside walls. No drafts and no cold spots. It is ideal for residential, apartment and commercial applications. Painting after installation does not affect the operation. The heavy gauge back plate design assures perfect alignment of the enclosure, and holds the front panel firmly in place. The unique patented heating element for models HSB are available in 3/4" and 1/2" copper tube sizes. HSB baseboard is available completely factory assembled, in coded cartons, in lengths of 2 through 10 feet. Model HSB is available in seven standard colors. Anodized finishes are also available.



Smooth back available when pedestal mounted and back can be seen.

Engineering Specifications

HSB Draft Barriers shall be 5" or 6" high and 3" wide. The front cover shall be 14 gauge (12GA, HSBST) aluminum construction suitable for architectural, commercial and industrial use with 1/4" pencil proof top and discharge. The one piece cover shall be extruded aluminum for maximum strength and shall be available in lengths to 14". The front cover shall snap fit to the back cover with no screw heads or assembly fasteners. The back cover shall be suitable for mullion to mullion mounting. Standard painted finishes shall be provided.

Element: Heat sections from 2' to 10' are available. Furnish and install model HEMB or HSLT type heating element. The element shall be manufactured with 3/4" and 1" nominal copper tubing with .010" thick aluminum fins, having full collars for uniform spacing and optimum thermal contact. Fins shall be mechanically bonded to the copper tube. One end of each element shall be expanded to accept the unexpanded end of another tube without coupling. **Element mount bracket:** Element bracket is constructed of 16 gauge galvanized steel and are mounted to the backplate for noiseless expansion of element. Designed for easy installation into pre-punched mounting holes.

Elements are supplied with nylon brackets for noiseless expansion.

Installation features: Model HSB construction allows simple, snap-fit installation. The back plate which houses the heating element assembly is simply attached to the wall surface at the desired height and the front cover enclosure is then snapped into place.

Pedestal features: Model HSBT-PD, HSBF-PD, HSBST-PD shall have 2" adjustable pedestals and the heater back will be painted to match the front cover. 1" of adjustment is available on the cast iron pedestal.

Pedestal quantities: 2 on 1', 2', 3', 4', 5', 6' / 3 on 7', 8', 9', 10'

^{*}Approved for residential use



Hydronic Draft Barrier HSB Series



Ordering Information

FRONT INTAKE		BOTTOM INTAKE		SLOPE TOP		
MODEL	UPC	MODEL	UPC	MODEL	UPC	LENGTH
HSBF-2	32499	HSBT-2	32536	HSBST-2	32566	2'
HSBF-3	32500	HSBT-3	32537	HSBST-3	32567	3'
HSBF-4	32501	HSBT-4	32538	HSBST-4	32568	4'
HSBF-5	32502	HSBT-5	32539	HSBST-5	32569	5'
HSBF-6	32503	HSBT-6	32540	HSBST-6	32570	6'
HSBF-7	32504	HSBT-7	32541	HSBST-7	32571	7'
HSBF-8	32505	HSBT-8	32542	HSBST-8	32572	8'
HSBF-9	32506	HSBT-9	32543	HSBST-9	32573	9'
HSBF-10	32507	HSBT-10	32544	HSBST-10	32574	10'

Louvers on blank sections not punched unless otherwise spec.

Add suffix -pd to catalog number for pedestal style heater. Pedestals can be field mounted.

All valve compartments are 6" or 12" long. Price is the same for 6" or 12". Dimensions shown on inside and outside corners are wall dimensions.

Anodize finishes available, consult factory. Finished backs are available. Units are furnished with factory installed element support.

Accessories

FRONT INTAKE		BOTTOM INTAKE			
MODEL	UPC	MODEL	UPC	DESCRIPTION	LENGTH
HSBF-IC	32508	HSBT-IC	32545	INSIDE CORNER	6"
HSBF-OC	32509	HSBT-OC	32546	OUTSIDE CORNER	6"
HSBF-SP	32511	HSBT-SP	32548	SPLICE PLATE	2"
HSBF-WT	32512	HSBT-WT	32549	WALL TRIM	4"
HSBF-VC	32513	HSBT-VC	32550	VALVE COMPARTMENT	12"
HSBF-EC	32510	HSBT-EC	32547	END CAP (SPECIFY RT OR LT)	
HSB-MESH	32514			1/4" WIREMESH UNDER DISCHARGE GRILL	
HSB-PD	32515			PEDESTALS	

Elements (Sold Separately)

MODEL	UPC	DESCRIPTION	LENGTH
HSLT-3/4"	32534	3/4" COPPER TUBE FINNED ELEMENT	2'-10'
HSLT-1"	32535	1" COPPER TUBE FINNED ELEMENT	7-10'

