SPECIFICATION FEATURES

- Mechanical Extruded aluminum. I-beam construction for strength and rigidity in pendant or suspended applications. One-piece integrated thermoplastic insulator. Two 12 gauge solid copper conductors. One injection molded polycarbonate dead-end with set screw provided with each track section. Stainless steel toggle bolts included with each track section for surface mount installation. Field-cuttable for custom lengths. Comes in White, Black or Silver finish.
- Electrical Rated for 20A at 120V, 60Hz. Maximum power rating is 2.4kW. NEC allows 80% of full capacity or 1.92kW. Mechanical polarity with a visual indicator simplifies installation, mounting and proper connection.
- Compliance and Warranty All track and track components are cULus listed for dry location. RoHs-compliant. Compatible with ATOM and ORBIT GREEN CREATIVE track fixture, Single Circuit, J-type adapter. 1 year parts warranty for complete system.



BENEFITS

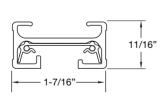
- GREEN CREATIVE Single Circuit J-Type Track System is compatible with all GREEN CREATIVE Track Fixtures with J-type adapter.
- Compatible with a full range of feed and connector to complete virtually any configuration.
- A full set of mounting accessories are available for surface or pendant mounting to fit any type of ceiling.

APPLICATIONS

- Retail
- Commercial
- Museum and Art Galleries
- Showrooms
- Residential

| ORDERING INFORMATION | | | |
|-------------------------------|-----------------------------------|------------------------|-----------------------|
| Series | Length | Circuit | Finish |
| ✓ TRKJ Track J-type | ☐ 24 24in. (2ft) Length | ✓ 1C Single Circuit | ☐ BL Black |
| | ☐ 48 48in. (4ft) Length | | ☐ WH White |
| | 96 96in. (8ft) Length | | □ SV Silver |

LINE DRAWINGS





| Nominal Length | Exact Length A |
|----------------|----------------|
| 24in. / 2ft. | 20-1/8" |
| 48in. / 4ft. | 44-1/8" |
| 96in. / 8ft. | 92-1/8" |



SINGLE CIRCUIT J-TYPE TRACK SYSTEM - POWER FEEDS

Top Access End Feed:

Ordering example: TRKJ/ENDF/1C/WH

For direct wiring through ceiling with junction box or end feed in suspension, cover plate is required over junction box. Accepts 3/8" or 1/2" (trade size) electrical fittings.



Surface Conduit End Feed:

Ordering example: TRKJ/SCF/1C/WH

For surface conduit wiring. Accepts 3/8" or 1/2" (trade size) electrical fittings.



End Feed with Cover:

Ordering example: TRKJ/ENDFCOV/1C/WH

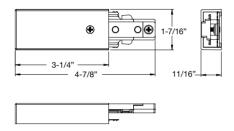
For Wiring through junction box, located at one end of the track section. Built-in junction box cover.

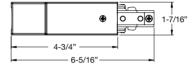


| Series | Type | Circuit | Finish |
|------------|------------------|----------------|----------------------|
| TRKJ Track | ENDF Live End | ✓ 1C Single | ☐ BL Black |
| J-type | Feed | Circuit | □ WH White |
| | | | Silver |

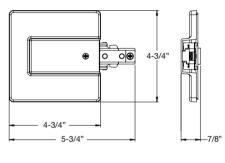
| Series | Type | Circuit | Finish |
|------------|-----------------|----------------|-----------------------|
| TRKJ Track | SCF Surface | ✓ 1C Single | ☐ BL Black |
| J-type | Conduit Feed | Circuit | □ WH White |
| | | | □ SV Silver |

| Series | Туре | Circuit | Finish |
|------------|---------------------|----------------|----------------------|
| TRKJ Track | ENDFCOV End Feed | ✓ 1C Single | □ BL Black |
| J-type | with Cover | Circuit | □ WH White |
| | | | Silver |











Floating Canopy Feed:

Ordering example: TRKJ/FCPY/1C/WH

For wiring through junction box. Can be located anywhere along track section.



T-Bar End Feed:

Ordering example: TRKJ/TBENDF/1C/WH

Direct wiring through ceiling tile with junction box when T-Bar is directly above track. Accepts 3/8" or 1/2" (trade size) electrical fittings.



End Cap:

Ordering example: TRKJ/END/1C/WH

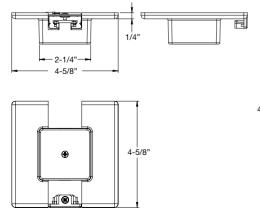
Covers end of track section. One included with each track section.

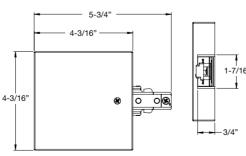


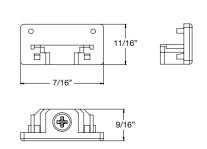
| Series | Type | Circuit | Finish |
|------------|----------------|----------------|----------------------|
| TRKJ Track | FCPY Floating | ✓ 1C Single | ☐ BL Black |
| J-type | Canopy Feed | Circuit | □ WH White |
| | | | □ SV |

| Series | Type | Circuit | Finish |
|------------|----------|----------------|-----------------------|
| TRKJ Track | T-Bar | ✓ 1C Single | ☐ BL Black |
| J-type | End Feed | Circuit | □ WH White |
| | | | □ SV Silver |

| Series | Туре | Circuit | Finish |
|------------|-------------------------|----------------|-----------------------|
| TRKJ Track | ✓ END End Cap | ✓ 1C Single | ☐ BL Black |
| J-type | | Circuit | □ WH White |
| | | | □ SV Silver |









SINGLE CIRCUIT J-TYPE TRACK SYSTEM - CONNECTORS

Mini I Connector:

Series

✓ TRKJ

Track

J-type

Ordering example: TRKJ/MIC/1C/BL Connects two track sections end to end.

Low profile design for a clean continuous run. Cannot be used as feed point.

✓ MIC

Mini I

Connector

Type



Finish

BL

WH White

SV

Silver

White

Silver

SV

Black

Circuit

Single

Circuit

√ 1C

I Connector:

Ordering example: TRKJ/IC/1C/BL

Connects two track sections end to end. May be used as feed point, cover plate is required over junction box.

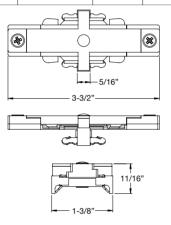
| Series | Туре | Circuit | Finish |
|------------|-------------|----------------|----------------------|
| TRKJ Track | I Connector | ✓ 1C Single | ☐ BL Black |
| J-type | | Circuit | □ WH White |
| | | | □ sv |

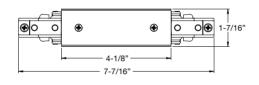
I Flexible Connector:

Ordering example: TRKJ/IFC/1C/BL

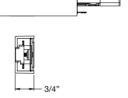
Connects two track sections end to end. May be used as feed point, cover plate is required over junction box.

| Series | Туре | Circuit | Finish |
|------------|---------------------|----------------|----------------------|
| TRKJ Track | ✓ IFC I Flex | ✓ 1C Single | ☐ BL Black |
| J-type | Connector | Circuit | □ WH White |

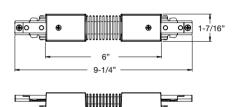








Silver






L Connector:

Ordering example: TRKJ/LC/1C/BL

Connects two track sections end to end in a 90° angle configuration. May be used as feed point, cover plate is required over iunction box.



T Connector:

Ordering example: TRKJ/TC/1C/BL

Connects three track sections in a T shape configuration. Reverse polarity available ("R"). May be used as feed point, cover plate is required over iunction box.



T Connector

Reverse

Polarity

X Connector:

Ordering example: TRKJ/XC/1C/BL

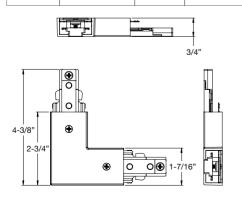
Connects four track sections in an X configuration. Factory wired for two separate 90° runs. May be field wired for one run. May be used as feed point. cover plate is required over junction box.

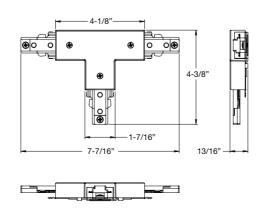


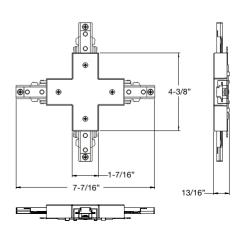
□ sv

Silver

| Series | Type | Circuit | Finish |
|------------|---------------------|----------------|-----------------------|
| TRKJ Track | ✓ XC X Connector | ✓ 1C Single | ☐ BL Black |
| J-type | | Circuit | □ WH White |
| | | | □ SV Silver |







■ WH

□ SV

White

Silver



SINGLE CIRCUIT J-TYPE TRACK SYSTEM - COVER PLATE

Square Cover Plate:

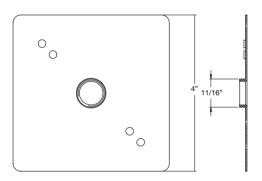
Ordering example: TRK/COVPLATE/BL

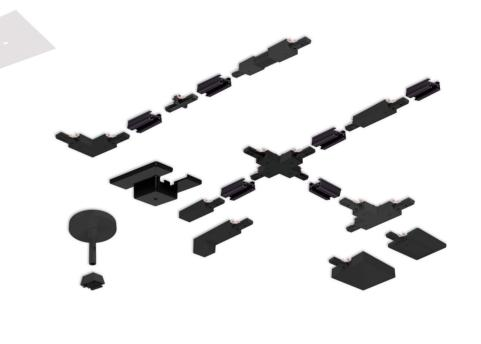
Square Cover Plate with threaded center access hole. Includes ground washer, threaded nipple and nut. For use with I, L, T and X connectors

and X connectors.

Covers standard 4" octogonal J-Box.

| | • | |
|-----------|-----------------------|-----------------------|
| Series | Type | Finish |
| TRK Track | COVPLATE Square cover | □ BL Black |
| | plate | □ WH White |
| | | □ SV Silver |





SINGLE CIRCUIT J-TYPE TRACK SYSTEM - MOUNTING AND SUSPENSION

Suspension Canopy:

Ordering example: TRK/STCPY/BL

Suspend track from ceiling or junction box. Includes canopy and track bracket. Stem not included. Suspension stem available to be ordered separately.



| Series | Туре | Finish |
|-----------|-------------|-----------------------|
| TRK Track | Stem Canopy | ☐ BL Black |
| | | □ WH White |
| | | □ SV Silver |

Slope Ceiling Canopy:

Ordering example: TRK/STEMSLOPECPY/BL Suspend track from slope ceiling or junction box. Includes canopy, swivel

junction box. Includes canopy, swivel adapter and track bracket. Stem not included. Suspension stem available to be ordered separately.

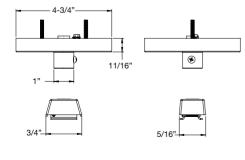
| Series | Туре | Finish |
|-----------|---------------------------|-----------------------|
| TRK Track | Stem Slope Ceiling Canopy | ☐ BL Black |
| | | □ WH White |
| | | □ SV Silver |

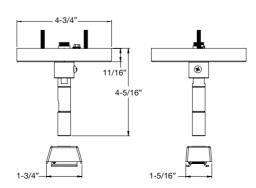
Stem:

Ordering example: STEM/1-4/12/BL 1/4"IPS Suspension Stems (Iron Pipe Standard). 1/2" O.D. 3/4" x 3/4" Threaded at each end. 18 Threads per Inch , 16 Gauge. May be extended using stem couping.

| Series | IPS | Type | Finish |
|---------------|-----------------|-------------------------|-------------------------|
| ✓ STEM | 1-4 1/4" IPS | □ 12 12" long | □ BL Black |
| | | 24 24" long | ☐ WH White |
| | | □ 36 36" long | □ sv * Silver |
| | | □ 48 48" long | |

 $^{\star}\text{Silver}$ stem might be subjected to longer lead time, please contact us for lead time inquiry.





| - | 12", 24", 26", 48" | |
|---|--------------------|---|
| | | *************************************** |
| | Ø1/2" | |

An ILLUMUS Brand



SINGLE CIRCUIT J-TYPE TRACK SYSTEM - MOUNTING AND SUSPENSION

Stem Coupling:

Ordering example: STEM1-4/COUPLING/BL Connects two suspension 1-4 IPS stems to extend the drop.




Wire Way Cover:


Ordering example: TRK/SWIRCOV/BL Conceals electrical feed wire from stem to end feed.



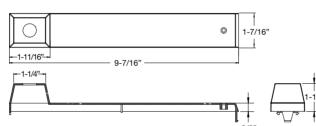
| Series | Туре | Finish |
|----------------------------|-------------------|----------------------|
| ✓ STEM1-4 1/4" IPS Stem | Coupling Extender | ☐ BL Black |
| | | □ WH White |
| | | Silver |

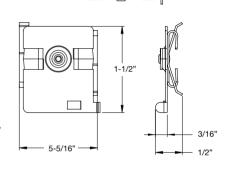






1-1/2"





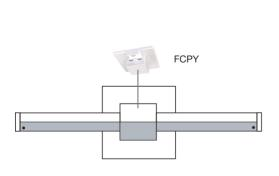
EXAMPLE OF TRACK SYSTEM INSTALLATION (TOP PLAN VIEW)

Shaded area: Hot side of track system

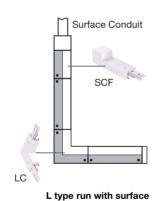


END

Linear run with end feed connection

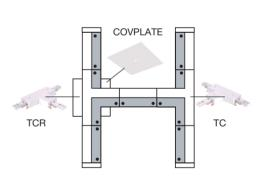


Linear run connection with middle connection through Jbox

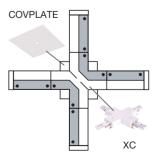


conduit connection **TBMOUNTCLIP** TBMOUNTCLIP **TBENDF** LC **TBMOUNTCLIP**

S type run with T-bar ceiling end feed



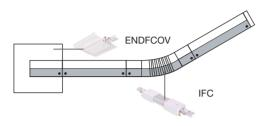
H type run connection from T connector



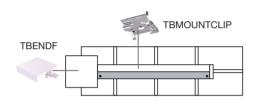
Cross type run with connection from X connector



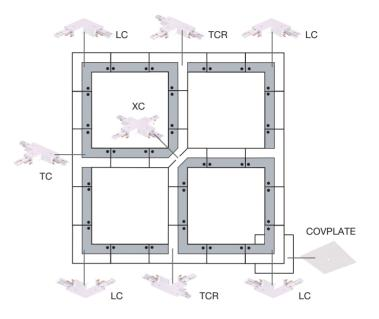
EXAMPLE OF TRACK SYSTEM INSTALLATION (TOP PLAN VIEW)



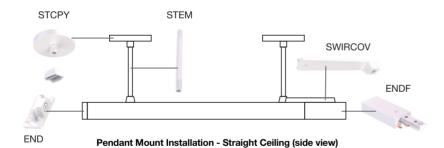
Curved run with surface Jbox connection



Linear run with T-Bar ceiling end feed



Loop type run with connection from L connector





Pendant Mount Installation - Slope Ceiling (front side view)