

Project	
Notes	
Туре	Date
Cat. No.	

BLR™ Series

Round LED Bollard

DESCRIPTION

The BLR Series provides a corrosion free housing, suitable for outdoor low mounting applications such as walkways, parks, and stair entrances. Includes the option to change kelvin temperatures as well as wattage to ensure the best lighting ambiance.











BLR Series

22/16/12W - (2,640 Lumens) (1,920 Lumens) (1,440 Lumens)

Specification Features

Construction

Rugged die cast aluminum housing withstands outdoor environments. Outer surface treated with durable bronze power coating to provide resistant to corrosion, rust, weathering, and or degradation. Performance engineered internal heat dissipation fins provide superior thermal management for lens life and reliability.

Qualifications

All luminaires are built to UL 1598 and 2108 standards, and bear appropriate ETL labels. Wet location labeling is standard. Adheres to LM70, LM80, and TM21 industry standards. IP65 rated.

Electrical

Equipped standard with fixed output, 120-277V driver operating at 60Hz. Long Life LED's, at L80 with projected life over 60,000 hours for reduced life cycle maintenance costs. Adjustable CCT at 3000K, 4000K, 5000K. Includes 3-level switch to simply adjust lumen output. 10,000V surge protection is standard.

Installation

Base mounts onto foundation with three (3) 1/2" x 12 1/2" anchor bolts. Bollard housing is secured to the base with flathead, counter-sunk screws for smooth, uncluttered appearance.

Warranty

5-year Limited Warranty. See warranty documentation for more information.

Quick Ship

Rated Life 50,000 hours

Limited Warranty 3 years

Efficacy Up to 120 LPW

BLR-22/16/12-MV-830/40/50

Ordering Information

Example: BLR-22/16/12-MV-830/40/50

BLR	22/16/12	MV	8	30/40/50	
Series BLR Round LED Bollard	Adjustable 22/16/12- 22/16/12W (2,640 Lumens) (1,920 Lumens) (1,440 Lumens)	Driver Type MV- 120-277V	CRI 8 80+ CRI	Color Temp 30/40/50- 3000/4000/50 00K (Adjustable)	

Specifications and Dimensions subject to change without notice.

BLR™ Series Round LED Bollard

Performance Summary

Input Voltage	120V-277
Input Frequency	50/60 Hz
Rated Wattage	See Performance Table
Delivered Lumens	See Performance Table
Efficacy	> 120 LPW (typ.)
CRI	80+, R8 > 0
Available CCT ¹	5000/4000/3000K
Color Consistency ²	5-step MacAdam Ellipse
Rated Life	50,000 hours
L70 ³	> 72,000 hours or > 45,000 >
Power Factor	0.99
THD	< 20%
Dimming	N/A
Operating Temp.	-40°C to 50°C

Performance Data

Lens Type	Form Factor	Catalog No.	Rated Wattage (W)	Delivered Lumens	Efficacy (Im/W)
		BLR-22/16/12-MV-830/40/50	22W	2,640	120
			16W	1,920	120
		12W	1,440	120	
Glass					

NOTES:

- ¹ Made to order items. Minimum 90 day lead time. Minimum 500 order quantity.
- Energy star listed
- Typical color consistency. May vary or be changed.
- 5 L70 hours calculated based on LED package manufacturer LM80 report and ISTMT report of LED in luminaire. Stated values are for select catalog numbers. Contact manufacturer for detailed information
- Actual performance may differ as a result of end-user environment and application. All values are design or typical values, measured under laboratory conditions at 25 °C.

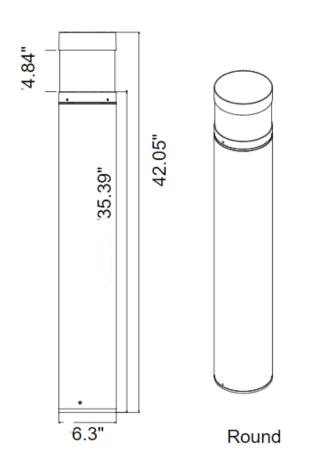


Round LED Bollard BLR™ Series

Product **Dimensions**

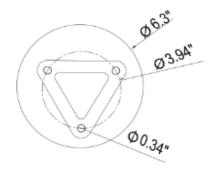
Product Mounting Hardware

BLR





Product Base Drawing Dimensions





LED Bollard Round BLR™ Series

Product Photometric

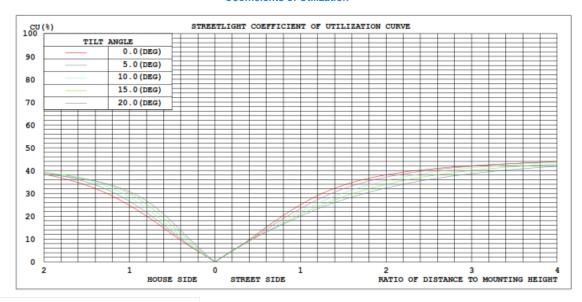
Polar Candela Curve

AVERAGE BEAM ANGLE (50%):360.0 DEG

Zonal Flux Diagram

	-00	0.45	000	0405	0400	0005	0070	0045			- 4-4-1	
00	C0	C45	C90	C135	C180	C225	C270	C315	000	□ zone	□ total	%lum,lamp
10	4.003	4.233	3.695	4.333	3.826	3.566	3.426	3.806	0- 10	0.213	0.213	0.01,0.01
20	159.9	67.67	149.8	52.83	125.6	24.15	116	50.21	10-20	10.04	10.25	0.37,0.37
30	392.8	400.3	394.8	375.3	381.3	337.2	369.9	362.5	20-30	111	121.3	4.37,4.37
40	592.5	563.4	537.4	588.2	517.9	572.6	498.6	570.7	30-40	277.9	399.2	14.4,14.4
50	754.3	713.1	689.9	719.2	724.9	690.7	748.5	716.5	40-50	492.6	891.8	32.2,32.2
60	661.1	658.7	596.4	698.6	625.9	664.8	679.5	699.2	50-60	633.3	1525	55,55
70	442.7	451.8	397.2	483.2	412.7	444.6	465.8	498.5	60-70	541.6	2067	74.5,74.5
80	248.7	265.3	227.6	285.6	198.5	280	272.9	299.4	70-80	376.7	2443	88.1,88.1
90	93.33	102.4	84.31	99.18	88.99	98.87	100.2	110.8	80-90	187.3	2631	94.8,94.8
100	32.55	40.31	30.55	41.51	30.34	39.77	33.27	42.7	90-100	66.75	2697	97.2,97.2
110	19.98	23.47	18.61	23.79	19.1	24.79	20.87	26.97	100-110	32.77	2730	98.4,98.4
120	11.73	12.81	11.13	13.3	11.65	12.79	11.87	13.72	110-120	16.48	2747	99,99
130	10.23	11.72	9.771	11.85	10.17	11.79	10.37	12.57	120-130	10.44	2757	99.4,99.4
140	8.544	9.12	7.893	8.75	8.802	9.506	8.893	10.18	130-140	7.833	2765	99.7,99.7
150	6.84	6.241	6.633	5.878	6.274	6.643	7.045	6.664	140-150	4.96	2770	99.9,99.9
160	4.309	4.968	3.938	4.064	4.291	4.722	4.276	5.208	150-160	2.594	2772	100,100
170	2.415	2.653	2.401	2.592	2.484	2.602	2.602	3.205	160-170	1.075	2774	100,100
180	0.5181	0.5148	0.5033	0.5426	0.5477	0.5603	0.5477	0.4961	170-180	0.1794	2774	100,100
DEG	LUMINOUS INTENSITY:cd							UNI	T:lm			

Coefficients of Utilization





© 2019 GlobaLux Lighting, LLC. All rights reserved. For informational purposes only. Reproduction in whole or part is prohibited without prior written consent of the copyright owner. The information presented in this document does not form part of any quotation or contract, is believed to be accurate and reliable and may be changed without notice. No liability will be accepted by the publisher for any consequences of its use. GlobaLux Lighting reserves the rights make changes in specification at any time without notice.

GlobaLux Lighting LLC www.globaluxlighting.com 2037 S. Vineyard Ave Ontario, CA 91761 Ph: 909-591-7506