

Type Cat. No.	Date	
Turno	Data	
Notes		
Project		

BLP™ Series

LED Backlit Panel

DESCRIPTION

Typically used to replace traditional fluorescent lights lay-in fixture. The BLP series is a next generation family of edge lit led flat panel fixtures designed to lay in drop ceilings in offices, schools, and healthcare applications. The flat panels are fully dimmable, compatible with building controls, motion sensors, and daylight harvesting systems. The design of the BLP series panels produces an even and consistent shadow-less light. The LED's enable long life,high lumen maintenance, high CRI, low maintenance, and constructed without hazardous materials.









50W- (5,500 Lumens) Rated Life 100,000 hours Limited Warranty 5 wears

40W- (4,400 Lumens)

BLP Series

2x2 Housing

2x4 Housing

Limited Warranty 5 Áyears Efficacy *] Á§ ÁF10 ŠÚY

Continuous Dimming



QuickShip/DLC Qualified

BLP-22-40-MVD-835 BLP-24-50-MVD-835 BLP-22-40-MVD-840 BLP-24-50-MVD-840 BLP-22-40-MVD-850 BLP-24-50-MVD-850

Specification Features

Construction

Extruded aluminum housing featuring a matte white finish with smooth opalescent acrylic lens. Lens design and materials provide uniform appearance without pixelation.

Qualifications

All luminaires are built to UL 1598 and 2108 standards, and bear appropriate ETL labels. Damp location labeling is standard. Emergency equipped fixtures labeled UL924. Adheres to LM70, LM80, and TM21 industry standards. DesignLights Consortium® (DLC) qualified product. Not all models of this product may be DLC qualified. Please check the DLC Qualified Products List at www.designlights.org/QPL to confirm which models are qualified.

Warranty

5-year Limited Warranty. See warranty documentation for more information.

Electrical

Equipped standard with 0-10V continuous dimming driver that works with any standard 0-10V control/dimmer. Long-Life LED's hours at L80 with projected life over 100,000 hours for reduced life cycle maintenance costs.

Installation

Suitable for recessed mounting within T-Bar grid. Optional surface mounting, suspension and flange kit for drywall ceiling available.

Options

Optional On/Off or Bi-Level Motion sensor, high voltage transformers, emergency battery backups, whips and cords.

Ordering Information

Example:BLP-22-40-MVD-840

BLP	22	40/30/25	MVD	MVD		40	
Series BLP LED Backlit Panel	Form Factor 22-2"x2"2 24-2"x4"2	Rated Wattage 2x2 Housing 40- 40W (4400 Lumens) 2x4 Housing 50- 50W 5500 Lumens,	MVD- 120-27 0-10V Dimmi	•	CRI 8 80+ CRI ³	50 5000K ³ 40 4000K ³ 35 3500K ³	
Options		O	Options				
Emergency Backup		Co	ntrols	Accessori	es	Mounting Acce	essories
EML8 800lm EML16 1600lm		1	OSB- Integral Bi-Level crowave Sensor	Whip		SM-BLP-22- 2'x2' Surface Mount Kit SM-BLP-24- 2'x4' Surface Mount Kit	
			OS- Microwave nsor, On/Off	Whip	Wire Fixture	FK-22 -2'x2' Flange Kit FK-24 - 2'x4' Flange Kit	
		Whip					

Specifications and Dimensions subject to change without notice.

BLP™ Series LED Backlit Panel

Performance Summary

Input Voltage	120-277V
Input Frequency	50/60 Hz
Rated Wattage	See Performance Table
Delivered Lumens	See Performance Table
Efficacy	110 lm/W
CRI	80+, R9 > 0
Available CCT ¹	4000K
Beam Angle	120°
Rated Life	50,000 hours
L70 ³	> 72,000 hours or > 45,000
Power Factor	>0.95
THD	<2.3%
Dimming	0-10V Continuous(10-100%)
Operating Temp.	-20°C to 45°C

Performance Data

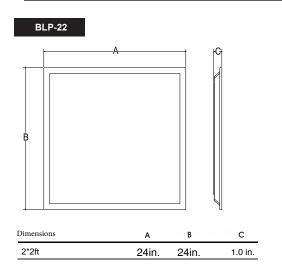
Lens Type	Form Factor	Catalog No.	Rated Wattage (W)	Delivered Lumens	Efficacy (Im/W)
		BLP-22-40-MVD-840	40W	4,400	110
	2x2				
	2x4				
Frosted		BLP-24-50-MVD-840	50W	5,500	110
Acrylic					

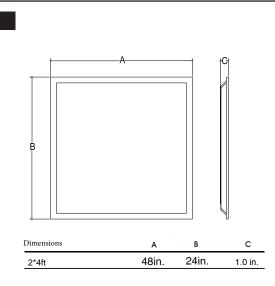
NOTES:

- Made to order items. Minimum 90 day lead time. Minimum 500 order quantity.
- 2 DLC Listed
- Quick ship: 4000K. Other CCTs may require a lead time or be special order Typical color consistency. May vary or be changed.
- Actual performance may differ as a result of end-user environment and application. All values are design or typical values, measured under laboratory conditions at 25 °C.

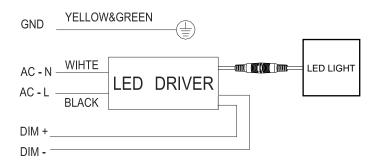


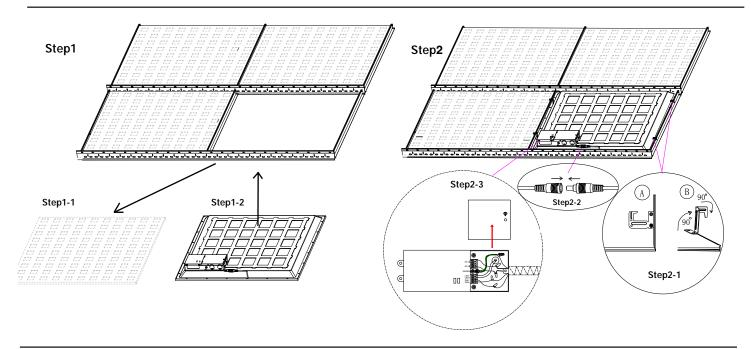
Product Dimensions





Installation Instructions





BLP-24

Recessed LED Panel BLP™ Series

Photometric Data

BLP-22-40-MVD-835 Tested inaccordance to IESNA LM-79

0-90

Coefficients of Utilization 1,300 170° 160° 150° 140° 1,083 130° 867 650 110° 433 217 100° CD: 0 900 217 80° 433 700 650 1.083 500 10° 20° 30° ■ - 0° H ■ - 90° H

Zonal Lumen Summary								
Zone	Lumens	% Lamp	% Luminaire					
0-30	998.9	27.10%	27.10%					
0-40	1,637.90	44.40%	44.40%					
0-60	2,901.60	78.70%	78.70%					
60-90	781.1	21.20%	21.20%					

99.90%

99.90%

3.682.70

Coefficients of Utilization

Effective Floor Cavity Reflectance: 20%

RCC %:		80		70					50		
RW %:	70	50	30	0	70	50	30	0	50	30	
RCR: 0	1.19	1.19	1.19	1.19	1.16	1.16	1.16	1	1.11	1.11	
1	1.09	1.04	1	0.96	1.06	1.02	0.98	0.84	0.97	0.94	
2	0.99	0.9	0.84	0.78	0.96	0.89	0.82	0.71	0.85	0.8	
3	0.9	0.79	0.71	0.65	0.87	0.78	0.7	0.6	0.75	0.68	
_ 4	0.82	0.7	0.61	0.55	0.8	0.69	0.61	0.52	0.66	0.59	
5	0.76	0.63	0.54	0.47	0.74	0.62	0.53	0.45	0.59	0.52	
6	0.7	0.56	0.47	0.41	0.68	0.55	0.47	0.39	0.54	0.46	
7	0.65	0.51	0.42	0.36	0.63	0.5	0.42	0.35	0.49	0.41	
8	0.6	0.47	0.38	0.32	0.59	0.46	0.38	0.31	0.45	0.37	
9	0.56	0.43	0.34	0.29	0.55	0.42	0.34	0.28	0.41	0.34	
10	0.53	0.39	0.31	0.26	0.51	0.39	0.31	0.26	0.38	0.31	



© 2019 GlobaLux Lighting, LLC. All rights reserved. For informational purposes only. Reproduction in whole or part is prohibited without prior written consent of the copyright owner. The information presented in this document does not form part of any quotation or contract, is believed to be accurate and reliable and may be changed without notice. No liability will be accepted by the publisher for any consequences of its use. GlobaLux Lighting reserves the rights make changes in specification at any time without notice.