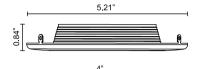
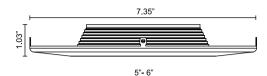


## **Installation of Interchangeable Recessed Trim**

## **Dimensions**





## **Optional**

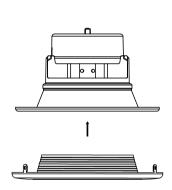
# Baffle Trim ☐ White ☐ Brushed Nickel

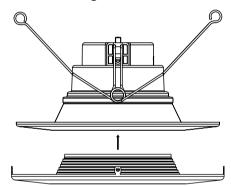
### **Smooth Trim**

White	Brushed Nicke
Black	Bronze

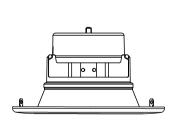
## **Easy Installation without tools**

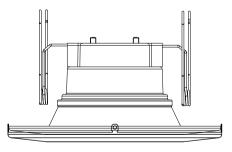
1. Choose the corresponding interchangeable trim according to the size of downlight.





2. Cover the interchangeable trim on the downlight.





3. Flatten each protruding part that fixed on the downlight.

