

Project:	Part #:
Type:	

# **MAGNA LED Sports Light**

Light up your outdoor yard, arena, track, or more with The EnVision MAGNA Sports Lighting Series, a line of fixtures that offer high lm/w efficacy and a stunningly bright finish. Standard equipment includes a yoke bracket and shield. Our NEW MAGNA sports lighter features a remote capable driver allowing easy maintenance: mount the driver as far as 40' away from the

### 600W

### 1200W

Watts	Lumens
300W	39,000
450W	58,500
600W	78,000
800W	124,000
1000W	130,000
1200W	156,000

# **Detail Specifications:**

- CRI 80 LED Chips
- 120-277V or 220-480V flicker-free driver, PF >0.9
- 0-10V Dimmable for controls
- 20° NEMA 3 optics standard (other custom optics available)
- · 10KV Surge protector standard
- · IP65 Wet Location Rated
- · Operating Temp: -4°-114°F
- Highly efficient 140 lm/w LED chips

### Mounting:

- Standard Yoke Mount
- · Optional Slip Fitter available
- Remote capable driver up to 40 feet away from the fixture
- See installation guide for more information available

### Applications:

- · Sports arenas and fields
- Outdoor lighting
- · Yard and barn lighting

### **Product Information:**

- · Sturdy die-cast aluminum housing finished with corrosion free
- · Wattage selectable fixture: find the perfect lumen output
- · Shield is included with every purchase
- · Instant-on, no warm up period,
- · Compatible with on/off sensors and photocells
- L70 @ 70,000 Hours lumen maintenance
- · 3' Power cord standard on all fixtures

### Certifications:

- · UL Listed for USA and CA
- DLC Listed
- IESNA LM-79 & LM-80 tests available
- FCC CFR 47, FCC Part 15, Subpart B:2017
- 5 Year EnVision LED Limited Warranty

### What's included:

- LED Fixture
- Mounting Bracket
- Installation Guide





2 Watts

**3P600W** 600/450/300W 3P1200W 1200/1000/800W 3 Color **50K** 5000K

4 Mount ΥK Yoke Slip

Fitter

5 Voltage

**UNV** 120-277V 220-480V

6 Color **BLK** Black

Specs and model numbers are subject to change with or without notice. Customization of product is available.










# **MAGNA LED Sports Light**

### **FEATURES**





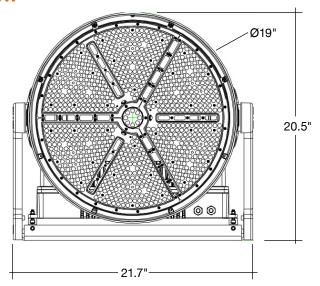
Laser beam pointer available





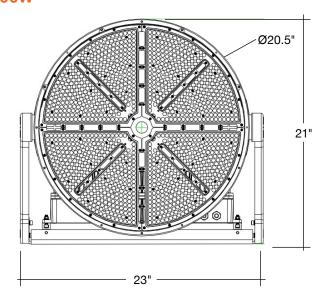
### **DIMENSIONS**

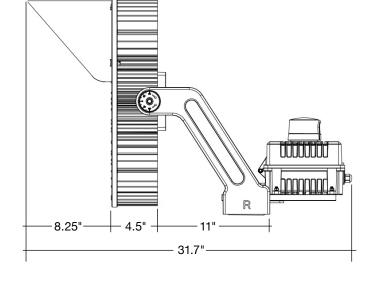
### **600W**



# 7"—4"—10.5"——29.5"—

### 1200W





## **EPA Rating & Gross Weight**

Model	Weight	EPA Rating	Bug
LED-SPL-3P600W	47 LBS.	3.0FT <sup>2</sup>	B5-UO-G5
LED-SPL-3P1200W	78 LBS.	3.4FT <sup>2</sup>	B5-UO-G5

### **Models & Accessories**

Model	Description
LED-SPL-3P600W-50K-YK-UNV-BLK	MAGNA Sports Light Stadium Fixture w/ Shield Included
LED-SPL-3P1200W-50K-YK-UNV-BLK	MAGNA Sports Light Stadium Fixture w/ Shield Included
SPL-480V-DRIVER	480V Adder for Sports Light Stadium Fixture (600w requires 1, 1200w requires 2)
SPL-SF	Slip Fitter for Sports Light Stadium Fixture
SPL-LSR	Laser Aiming Device

Custom optics, colors and optics are available.
Inquire factory for more information