

Project:	Part #:
Туре:	



# PL Lamp G24

EnVision LED has manufactured a G24 PL lamps replacement in LED that can work with 2-Pin Diagonal or 4-Pin sockets. With a full 360° spectrum, replace existing fluorescent G24 lamps by plugging it into or bypassing the existing ballast. Use the lamp in the vertical or horizontal applications. Unlike flurorescents, the EnVision PL Lamp does not need time to warm up, it turns on instantly.

## **Applications:**

- Recessed downlight
- Security lighting
- Sconces
- · Residential and commercial lighting

#### **Product Information:**

- · Available in two wattages to replace existing 13, 18 or 20W
- Install using existing ballast
- Compatible with existing fluorescent fixtures with no rewiring needed or choose to bypass the ballast completely.

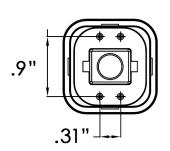
L E D - P L - G 2	<b>2 4</b> - Watts	Color	Warranty
1	2	3	4
1 Product	2 Watts	3 Color	4 Warranty
LED-PL-G24 PL Lamp G24 (AC direct or ballast competibale) 360° Horizontal or Vertical 13W Equivalent	7W 7w/650m 10W 10w/1,000lm 11W 11w/1,300lm 13W 13w/1,300lm	<b>30K</b> 3000K <b>40K</b> 4000K <b>50K</b> 5000K	(Blank) 5 Years (incl.) 10YR 10 Years

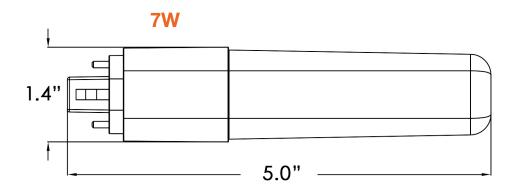
Specs and model numbers are subject to change with or without notice.

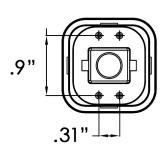


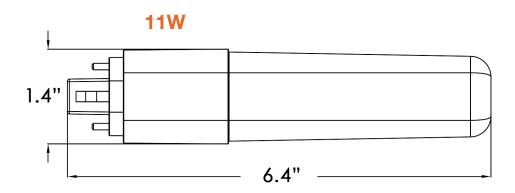


### **DIMENSIONS**









## **Compatible Ballast List**

(Tested but not limited to)

Base Compatibility
G24Q-1
G24Q-2
G24Q-3
GX24Q-2
GX24Q-3

TRIAD
C242UNVME
C2642UNVME
C218UNVME
SYLVANIA
QTP1/2x18CF/UNV
QTP/2x16CF/UNV
WATRAN

DBC218MVRSN DB1S26R120N

PHLLIPS
ICF-2\$13-HI-LD
ICF-2\$18-HI-LD
ICF-2S26-HI-LD
ICF-2S42-HI-LD
REZ-2Q26-M2-LD
FULHAM
NPY-120-226-CFL

PONY
SC-120-113-CFL
KEYSTONE
KTEB-226-1-TP
LUMAPRO
4KC 17
4KGJ7
пкоз/
ROBERTSON

Specs and model numbers are subject to change with or without notice.

