





4" SNAPTRIM JBOX DOWNLIGHT

And just like that... the recessed can is gone. EnVision LED has developed a 4" and 6" LED Downlight that eliminates the need for a can. The junction box is built into the fixtures and is IC Rated. By reducing material cost and installation time, the EnVision SnapTrim is the ideal retrofit or new construction recessed lighting solution yet. Simply cut a hole in the ceiling, power the fixture to the wall switch, and "snap" the trim flush.

Applications:

- Recessed Downlighting
- New Construction or Remodel

Product Information:

- Easy install spring clips with J-Box built in eliminates can
- Ready to replace existing 50w halogens
- Dimmable: Compatible with most dimmers down to 5%
- IC and Airtight rated fixture
- Suitable for wet location (UL Listed)
- 5 Year Limited Warranty

THE SNAP TRIM THE

CUT. CONNECT. SNAP.

Туре	Model	Volt	Watt	Lumen	Color	CRI	Beam Spread
4INCH	LED-DLJBX-4B-7W-27K	120V	7W	550	Soft- 2700k	>90	100°
4INCH	LED-DLJBX-4B-7W-30K	120V	7W	550	Warm- 3000k	>90	100°
4INCH	LED-DLJBX-4B-7W-40K	120V	7W	550	Cool- 4000k	>90	100°
4INCH	LED-DLJBX-4B-7W-50K	120V	7W	550	Day- 5000k	>90	100°





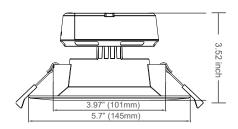






4" SNAPTRIM JBOX DOWNLIGHT

DIMENSIONS AND DIMMING



OPTIONAL ACCESSORIES




New Construction Plate

Makes new construction installation easier. Universal plate compatible for 2", 4", 6" trims with J-Boxes.

DIMMER COMP A TIBILITY									
Brand	Series	Model	Load	Dimmability					
	Ariadni	AYCL-153P	150W	OK					
	Diva	DV-600PR	600W	OK					
	Diva	DVCL-153P	150W	OK					
	Maestro	MACL-153MH	600W	OK					
	Maestro Wireless	MRF2-6CL	150W	OK					
Latera	Rotary	D-600P	600W	OK					
Lutron	Electronic(ELV)	NTELV-300P	600W	OK					
	Skylark	S-600P	600W	OK					
	Skylark Contour	CT-600P	600W	OK					
	Skylark Contour	CTCL-153P	150W	OK					
	Toggler	TG-600P	600W	OK					
	Toggler	TGCL-153P	150W	OK					
	Sureslide	6633	600W	ОК					
Leviton	Sureslide Decora	6674	600W	OK					
Leviton	Trimatron	6672	600W	OK					
	Sureslide	6613	600W	OK					
	Adorne	DLV703	700W	ОК					
Legrand	Harmony	H703PTW	700W	ОК					
	Aspire	9530	1000W	ОК					
Cooper	Devine	DAL03P	300W	ОК					

List reflects suggested dimmers, but is not limited to the provided models.

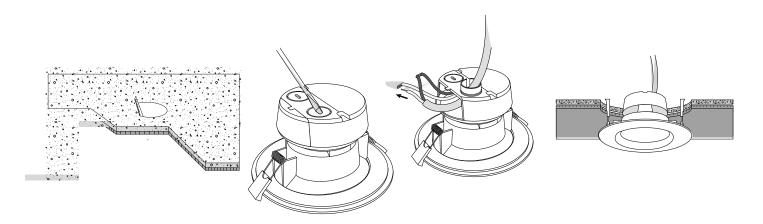
FEATURES





4" SNAPTRIM JBOX DOWNLIGHT

INSTALLATION



- 1. Cut a 4" hole into the existing drywall
- 2. Remove convenient 3. Hardwire electricity 4. Snap fixture into the knock-out into the built in J-Box cut-out ceiling

PHOTOMETRICS

