

DI-MLV MAGNETIC LED DRIVER (DIMMABLE)

Dimmable LED driver for everyday projects

- Compatible with many dimmers, on/off switches, and most LED tape light and puck lights
- 5-year warranty
- Magnetic dimmable driver (MLV)
- Ships same-day from our regional distribution centers
- · Recommended with Diode LED tape light

Technical Information:

- Driver should be loaded to 80% maximum (i.e. 80w for 100w model)
- Minimum load:
 - 20% for full-range dimming
 - 20% for On/Off switching
- Constant voltage output
- Suitable for indoor & outdoor locations

Recommended Dimmers

(For use with dimmers not listed here, please call Customer Service at 877-817.6028)

NAME	MODEL		
Lutron Diva	DVLV-600P		
Lutron Homeworks	HWD 6ND WH		
Lutron Homeworks QS	HQRD 6ND		
Lutron Maestro	MAELV-600		
Lutron Maestro	MRF2-6ND-120		
Lutron Radio RA2	RRD-10ND		
Lutron Radio RA2	RRD 6CL WH		
Lutron Verti	VT-1000MN		
Legrand Harmony Tru-Universal	H703PTU		
Leviton Sureslide	6674-P		





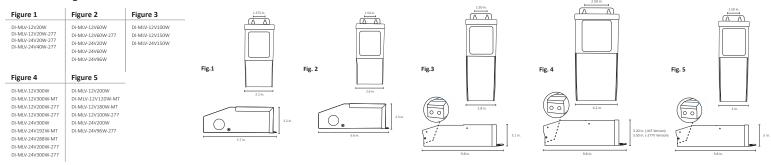
Specifications

SKU	Input	Wattage	Dimensions	
12V				
DI-MLV-12V20W	120VAC	20W	2.2 x 2.2 x 5.7 inches	
DI-MLV-12V40W	120VAC	40W	2.2 x 2.2 x 5.7 inches	
DI-MLV-12V60W	120VAC	60W	2.6 x 2.3 x 6.6 inches	
DI-MLV-12V100W	120VAC	100W	2.8 x 3.1 x 9.9 inches	
DI-MLV-12V150W	120VAC	150W	2.8 x 3.1 x 9.8 inches	
DI-MLV-12V200W	120VAC	200W	3 x 3 x 9.8 inches	
DI-MLV-12V300W	120VAC	300W	4.2 x 3.5 x 9.8 inches	
DI-MLV-12V120W-MT	120VAC	120W MULTITAP 2X60W	3 x 3 x 9.8 inches	
DI-MLV-12V180W-MT	120VAC	180W MULTITAP 3X60W	3 x 3 x 9.8 inches	
DI-MLV-12V300W-MT	120VAC	300W MULTITAP 5X60W	4.2 x 3.5 x 9.8 inches	
DI-MLV-12V20W-277	277VAC	20W	2.2 x 2.2 x 5.7 inches	
DI-MLV-12V60W-277	277VAC	60W	2.6 x 2.3 x 6.6 inches	
DI-MLV-12V100W-277	277VAC	100W	3 x 3 x 9.8 inches	
DI-MLV-12V200W-277	277VAC	200W	4.2 x 3.5 x 9.8 inches	
DI-MLV-12V300W-277	277VAC	300W	4.2 x 3.5 x 9.8 inches	
	24V			
DI-MLV-24V20W	120VAC	20W	2.2 x 2.2 x 5.7 inches	
DI-MLV-24V40W	120VAC	40W	2.2 x 2.2 x 5.7 inches	
DI-MLV-24V60W	120VAC	60W	2.6 x 2.3 x 6.6 inches	
DI-MLV-24V96W	120VAC	96W	2.6 x 2.3 x 6.6 inches	
DI-MLV-24V150W	120VAC	150W	2.8 x 3.1 x 9.8 inches	
DI-MLV-24V200W	120VAC	200W	3 x 3 x 9.8 inches	
DI-MLV-24V300W	120VAC	300W	4.2 x 3.5 x 9.8 inches	
DI-MLV-24V192W-MT	120VAC	192W MULTITAP 2X96W	4.2 x 3.2 x 9.8 inches	
DI-MLV-24V288W-MT	120VAC	288W MULTITAP 3X96W	4.2 x 3.2 x 9.8 inches	
DI-MLV-24V20W-277	277VAC	20W	2.2 x 2.2 x 5.7 inches	
DI-MLV-24V40W-277	277VAC	40W	2.2 x 2.2 x 5.7 inches	
DI-MLV-24V96W-277	277VAC	96W	3 x 3 x 9.8 inches	
DI-MLV-24V200W-277	277VAC	200W	4.2 x 3.5 x 9.8 inches	
DI-MLV-24V300W-277	277VAC	300W	4.2 x 3.5 x 9.8 inches	

POPULAR DRIVER OPTIONS

DI-MLV MAGNETIC LED DRIVER (DIMMABLE)

Mechanical Diagrams



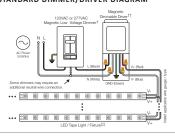
System Diagrams

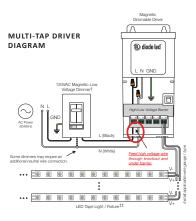
The following diagrams are provided as example system designs. Install in accordance with national and local electrical code regulations.

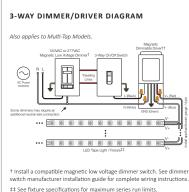
DIAGRAM KEY

- L = Line (Black). (Orange for 277VAC models)
- V+ = Low Voltage Positive (Red)
 V- = Low Voltage Regative (Blue)
- B = Line Boost Tap (Orange) N = Neutral (White) GND = Ground (Green)

STANDARD DIMMER/DRIVER DIAGRAM







MOUNTING

For proper heat dissipation, mount vertically to a sturdy surface with mounting tab at top and wiring compartment at bottom. For wet location installations, ensure to mount driver vertically in a location where water cannot pool or collect. When mounting multiple drivers, allow a minimum of 5 in. between drivers.



YES NO

ADDITIONAL RESOURCES

MAGNETIC DIMMABLE DRIVER Installation Guide MAGNETIC DIMMABLE DRIVER Compatibility List

SAFETY / WARNINGS / DISCLOSURES

- Install in accordance with national and local electrical code regulations.
- 2. This product is intended to be installed and serviced by a qualified, licensed electrician.
- Only install with a Class 2 DC Constant
 Voltage LED driver
- Only use copper wiring. Use wires rated for at least 176°F (80°C) and certified for use with external connection of electrical equipment
- Each maximum run requires a dedicated power feed from the driver. Do not extend beyond the recommended maximum run length
- Tape light, attached wire leads, and additional extension cables, connectors, etc., are not rated for inwall installation unless otherwise noted. Tape light and attached wire leads are field-cuttable.
- Ensure applicable wire is installed between driver, fixture, and any controls in-between. When choosing wire, factor in voltage drop, amperage rating, and type (in-wall rated, wet location rated, etc.). Inadequate wire installation could overheat wires, and cause fire
- Do not install in environment where LED chips are exposed to direct sunlight as damage to the phosphor will occur.

- Do not install in environment where excessive heat may exist (ex. close proximity to fireplace, etc.) See Ambient Temperature ratings
- Do not install indoor LED tape light products in outdoor / wet location environments.
 Only wet location tape light models are rated for outdoor / wet locations.
- 11. Do not modify product beyond instructions or warranty will be void.
- Tape light must be handled with care.
 Excessive handling, bending, and pressure may damage the product, voiding the warranty.
- Actual color may vary from what is pictured on this sheet and other print materials due to the limitations of photographic processes.
- 14. We reserve the right to modify and improve the design of our fixtures without prior notice. We cannot guarantee to match existing installed fixtures for subsequent orders or replacements in regards to product appearance, CCT, or lumen output.

WARRANTY

Limited Warranty

This product has a five (5) year limited warranty from the date of shipment. This warranty does not include the additional accessories referenced in this specification sheet. Complete warranty details for fixtures and additional accessories are available at www.diodeled.com/limited-warranty/ within the Policies section. For warranty related questions please contact product support.

Consumer's Acknowledgment

Elemental LED, Inc. stands behind its products when they are used properly and according to our specifications. By purchasing our products, the purchaser agrees and acknowledges that lighting design, configuration and installation is a complex process, wherein seemingly minor factors or changes in layout and infield adjustments can have a significant impact on an entire system. Choosing the correct components is essential. Elemental LED is able to work with the original purchaser to make an appropriate product selection to the extent of the limited information that the customer can provide. but it is virtually impossible for Elemental LED to design a system that foresees every unknown factor. For this reason, this Warranty does not cover problems caused by improper design, configuration or installation issues. Any statement from a Elemental LED employee or agent regarding a customer's bill of goods and/ or purchase order is NOT an acknowledgment

that the products purchased are designed and configured correctly. The purchase agrees and acknowledges that it is the customer's responsibility to adhere strictly to all information contained in the Product Specification Sheets.

There is often more than one way to design, configure and layout an LED lighting application properly to achieve the same lighting effect. Elemental LED strongly recommends that licensed professionals be used in the design and installation of lighting systems that include Elemental LED products. The specifications include important information that a designer and installer should carefully review and strictly follow. Qualified designers and certified and/or licensed installers, with access to the final installation environment, customer goals, and Elemental LED product specifications can make the requisite decisions appropriate for a successful finished lighting application.

Toll Free: 877.817.6028 | Fax: 415.592.1596 | www.DiodeLED.com | info@DiodeLED.com © 2021 Elemental LED, Inc. All rights reserved. Specifications are subject to change without notice.