## diodeled® (DL)

# VALENT<sup>®</sup> X Wet Location **Tight-Pitch LED Tape Light**

Precision-engineered, high density tape light for wet locations (IP65). Up to 500+ lumens per foot with 95+ CRI / 90+ R9.

#### **FEATURES**

- Dense LED placement for uninterrupted linear light
- 500 lumen Outputs
- 95+ CRI
- New and improved, field cuttable design
- Precision color rendering with 90+ R9 value
- Ultra high lumen output
- 12 Year limited warranty

**ORDERING CODES** 

# VALENT<sup>®</sup> X Wet Location

**Specification Sheet** 

Date

Project Notes



# **OPTIONAL ORDERING CODES**

Order spools, and components for field assembly				Mounting, drivers, and assembly preference										
Diode LED	Voltage	Model	C	СТ	Length	Channels		Finish	Mounting		Drivers		Delivery	
DI														
	24V	VLX5	24 (2400K) 27 (2700K)	30 (3000K) 35 (3500K)	W016 (16.4 foot spool) W100 (100 foot spool)	16 (18mm) RC20 (20mm Round)	SQ20 (20mm Square) Ml1 (1-inch Mud-In)	Mi2 (2-inch Mud-In)	AL (Aluminum) WH (White) BL (Black)	3M (3M Adhesive) MC (Mounting Clip) UC (U-Clip)	VC (Vertical Clip) HNG (Hanging Hardware) RC (Rotating Clip)	ELV (Electronic) 010 (0-10V) MAG (Magnetic) SWX (Switchex)	O/O (On / Off) LUT (Lutron) PoE (Power over Ethernet)	FIELD HYBRID FACTORY *See Delivery Options

Mod	lel	24V-VLX5 W		
Volta	age	24V		
Watta	age	4.6 W/ft.		
24	400K	466/ft.		
Lumens 2	700K	437/ft.		
30	000K	469/ft.		
3	500K	492/ft.		
Cut P	oints	1.32 in. 30 ft. 20 ft. 72/ft.		
Max	Run			
Max Run (Cla	ss 2)			
LED (	Chips			
	CRI	95+ CRI		
Dimen	sions	0.47 × 0.1 in (W x H)		
Environ	ment	Outdoor / Wet Location (IP6		
Ambient Temper	ature	-4 ~ 122°F (-20 ~ 50°C)		
Operating Temperating	ature	-4 ~ 176°F (-20 ~ 80°C)		
Certific	ation	UL Listed 2108		
War	ranty	12 Year		



## **VALENT**<sup>®</sup> **X** Wet Location Tight-Pitch LED Tape Light

Precision-engineered, high density tape light for wet locations (IP65). Up to 500+ lumens per foot with 95+ CRI / 90+ R9.

## RECOMMENDED DRIVERS

SKU	WATTAGE	LENGTH	WIDTH	HEIGHT	
OMNIDRIVE® X Compact electronic	dimmable (ELV) drive	r for everyday projec	ts.		
DI-ODX-24V30W-J	30W	6.5 in.	3.7 in.	1.36 in.	
DI-ODX-24V60W-J	60W	7.4 in.	3.7 in.	1.36 in.	
DI-ODX-24V96W-J	96W	8.66 in.	3.7 in.	1.36 in.	
DI-ODX-24V120W-J	120W	8.66 in.	3.7 in.	1.36 in.	
DI-ODX-24V200W-J	200W	10.24 in.	4.92 in.	1.95 in.	
SWITCHEX® Driver a LED driver and dimn	and Dimmer Switch her switch combined i	n a single gang box.			
DI-24V-SE-60W	60W	1.4 in.	2.1 in.	4.1 in.	
DI-24V-SE-100W	100W	1.4 in.	2.1 in.	4.1 in.	
VLM Series Constar Compact constant-	nt Voltage LED Drivers voltage LED driver				
VLM60W-24-LPM	60W	8.19 in.	2.94 in.	1.31 in.	
VLM100W-24-LPM	100W	8.19 in.	2.94 in.	1.31 in.	
Lutron® Hi-lume™ 19	6 Dimmable LED Drive	rs			
DI-DM-24V40W-L3D	40W	4.89 in.	4 in.	2.62 in.	
DI-DM-24V40W-LTE	40W	4.89 in.	4 in.	2.62 in.	
Lutron® Hi-lume Pre	mier 0.1% LED driver				
		5.5 in.	2.2 in.	10.5 in.	



# VALENT<sup>®</sup> X Wet Location

**Specification Sheet** 

Date

Project Notes

#### **RECOMMENDED CHANNELS**

NAME	SKU	DIFFUSION	
16mm (16) 48", 72", 96" Aluminum	DI-CPCHB-16MM	dotless	
20mm Round (RC20) 48", 72", 96" Aluminum, White, Black	DI-CPCHB-RC20	dotless	
20mm Square (SQ20) 48", 72", 96" Aluminum, White, Black	DI-CPCHB-SQC20	dotless	
1-inch Mud-In (MI1) 48", 72", 96" Aluminum	DI-CPCHB-MUD1	dotless	
2-inch Mud-In (MI2) 48", 72", 96" Aluminum	DI-CPCHB-MUD2	dotless	300 m



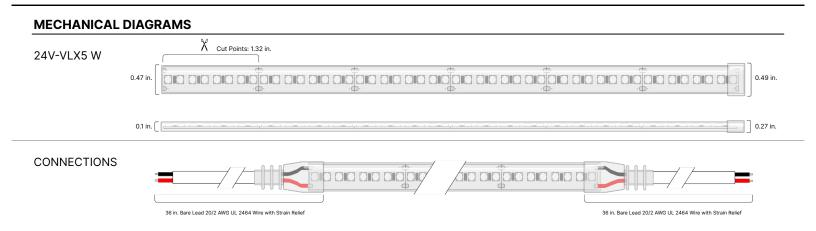
# **VALENT**<sup>®</sup> **X** Wet Location Tight-Pitch LED Tape Light

Precision-engineered, high density tape light for wet locations (IP65). Up to 500+ lumens per foot with 95+ CRI / 90+ R9.

# VALENT<sup>®</sup> X Wet Location

**Specification Sheet** 

Date
Project Notes

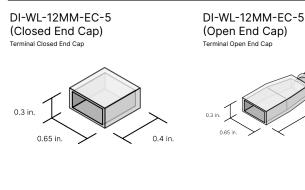




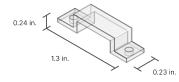
## **VALENT**<sup>®</sup> **X** Wet Location Tight-Pitch LED Tape Light

Precision-engineered, high density tape light for wet locations (IP65). Up to 500+ lumens per foot with 95+ CRI / 90+ R9.

### **TERMINAL BLOCK CONNECTORS**



DI-WLMC-12MM Mounting Clip Wet Location Mounting Clip



# VALENT<sup>®</sup> X Wet Location

**Specification Sheet** 

Project Notes

Date

1.27 in

#### **DELIVERY OPTIONS**

· Field Assembly

Stock items for in-field assembly. Fastest order fulfillment.

- Factory + Field Finished lengths of light with leads. Channels either bulk or factory finished. Some field assembly required.
- Factory Assembly

Fastest installation: fixtures fully assembled in the factory.

Lumen value measured in accordance to IES LM-80-08. LED chips have a luminous flux range with a tolerance of +/- 5%.

Each maximum run requires a dedicated power feed from the driver. Do not extend beyond the recommended maximum run length. Max run may exceed Class 2 limit. Actual wattage may differ from calculated wattage due to voltage drop across run.

Do not install product in an environment outside the listed ambient temperature. Exceeding the maximum ambient temperature may damage LED chips, reduce the total lamp life, lumen output, and/or adversely impact color consistency.

Actual efficacy value is dependent to specified LED driver (power supply). An estimated efficacy value can be calculated as follows: Lumen value divided by average power consumption per foot.

Operating temperature is measured according to the minimum and maximum ambient temperature environment.

# DL diodeled®

## **VALENT® X** Wet Location Tight-Pitch LED Tape Light

Precision-engineered, high density tape light for wet locations (IP65) Up to 500+ lumens per foot with 95+ CRI / 90+ R9.

#### CERTIFICATIONS

#### Safety

- UL Listed 2108 Low Voltage Lighting System / Low Voltage Luminaire. UL 1598 / CSA 250.0-08, UL 8750. UL 879 / CAN/CSA-C22.2 no. 207-M89. Certified for United States and Canada. File # E469769.
- ULL listed Field Cuttable
- UL Recognized Component Sign Accessories. Available in UL Sign Components Manual (SAM Manual). File # E469770.
- CE & EMC Compliant: Verification No. GZEM141200683705V
- Approved for storage areas of clothes closets per NEC 410.16.A.3 and 410.16.C.5

#### Environmental

RoHS Compliant: Verification No. CANEC1610091501

#### Performance

- Can be used to comply with TITLE 24 Part 6 High efficacy LED requirements JA8-2016-E
- LED chip data measured in accordance to IES LM-80-08.
- Photometric & Colorimetry data measured in accordance to IES LM-79-08, in Elemental LED's Innovation Lab.

#### Saftey / Warnings / Disclosures

- Install in accordance with national and local electrical code regulations 1.
- 2 This product is intended to be installed and serviced by a gualified, licensed electrician
- Only use copper wiring. Use wires rated for at least 176°F (80°C) and certified for use with external connection of 3. electrical equipment
- Each maximum run requires a dedicated power feed from the driver. Do not extend beyond the recommended 4 maximum run length
- Tape light, attached wire leads, and additional extension cables, connectors, etc., are not rated for in-wall installation unless otherwise noted. Tape light and attached wire leads are field-cuttable. 5
- Ensure applicable wire is installed between driver, fixture, and any controls in-between. When choosing wire, 6 factor in voltage drop, amperage rating, and type (in-wall rated, wet location rated, etc.). Inadequate wire installation could overheat wires, and cause fire.
- 7 Do not install in environment where LED chips are exposed to direct sunlight as damage to the phosphor will occur.
- Do not install in environment where excessive heat may exist (ex. close proximity to fireplace, etc.) See Ambient 8 nperature ratings
- Do not install indoor LED tape light products in outdoor / wet location environments. Only wet location tape light models are rated for outdoor / wet locations.
- Do not modify product beyond instructions or warranty will be void. 10.
- Tape light must be handled with care, Excessive handling, bending, and pressure may damage the product. 11. voiding the warranty.
- Actual color may vary from what is pictured on this sheet and other print materials due to the limitations of 12 photographic processes
- We reserve the right to modify and improve the design of our fixtures without prior notice. We cannot guarantee to match existing installed fixtures for subsequent orders or replacements in regards to product appearance, CCT, or 13. lumen output

# VALENT<sup>®</sup> X Wet Location

**Specification Sheet** 

Date

Project Notes

#### WARRANTY

#### Limited Warranty

• 12 Years

This warranty does not include the additional accessories referenced in this specification sheet. Complete warranty details for fixtures and additional accessories are available at www.diodeled. com/limited-warranty/ within the Policies section. For warranty related questions please contact product support.

#### **Consumer's Acknowledgment**

Elemental LED, Inc. stands behind its products when they are used properly and according to our specifications. By purchasing our products, the purchaser agrees and acknowledges that lighting design, configuration and installation is a complex process, wherein seemingly minor factors or changes in layout and infield adjustments can have a significant impact on an entire system. Choosing the correct components is essential. Elemental LED is able to work with the original purchaser to make an appropriate product selection to the extent of the limited information that the customer can provide, but it is virtually impossible for Elemental LED to design a system that foresees every unknown factor. For this reason, this Warranty does not cover problems caused by improper design, configuration or installation issues. Any statement from a Elemental LED employee or agent regarding a customer's bill of goods and/or purchase order is NOT an acknowledgment that the products purchased are designed and configured correctly. The purchase agrees and acknowledges that it is the customer's responsibility to adhere strictly to all information contained in the Product Specification Sheets.

There is often more than one way to design, configure and layout an LED lighting application properly to achieve the same lighting effect. Elemental LED strongly recommends that licensed professionals be used in the design and installation of lighting systems that include Elemental LED products. The specifications include important information that a designer and installer should carefully review and strictly follow. Qualified designers and certified and/or licensed installers, with access to the final installation environment, customer goals, and Elemental LED product specifications can make the requisite decisions appropriate for a successful finished lighting application.