# (e) diodeled®

# **BLAZE**<sup>™</sup> LED Tape Light

**Specification Sheet** 

# **BLAZE**<sup>™</sup> 100/200/300 LED Tape Light

Performance and value for everyday projects. Our most popular tape light, available in a wide range of color temperatures and outputs.

## FEATURES

- 90+ CRI
- 12V and 24V platforms
- Can comply with Title 24 Part 6 JA8 requirements
- Heavy-duty copper PCB for long lasting performance
- 100/200/300 lumen outputs
- Precision color rendering with 90+ R9 value

Order spools, and components for field assembly

• 7 Year limited warranty

**ORDERING CODES** 

# **OPTIONAL ORDERING CODES**

Mounting, drivers, and assembly preference

Diode LED	Voltage	Model	C	СТ	Length	Length Channels			Finish	Mounting		Drivers		Delivery
DI														
	12V 24V	BLBSC1 BLBSC2 BLBSC3	20 (2000K) 27 (2700K) 30 (3000K) 35 (3500K)	42 (4200K) 50 (5000K) 63 (6300K)	018 (16.4 foot spool) 100 (100 foot spool) 400 (400 foot spool)	SL (Slim) CA (Canal) S1 (S1) RC10 (10mm Round) SQ10 (10mm Square)	SQ (Square) 45 (45°) (45° Deco) 90 (90° Sideview) Mi1 (1-inch Mud-In)	Mi1 (1-inch Mud-In) REC (Recessed) SLR (Silm Recessed) GZR (Grazer) WF (Waveform)	AL (Aluminum) WH (White) BL (Black)	3M (3M Adhesive) MC (Mounting Clip) UC (U-Clip)	VC (Vertical Clip) HNG (Hanging Hardware) RC (Rotating Clip)	ELV (Electronic) 010 (0-10V) MAG (Magnetic) SWX (Switchex)	O/O (On / Off) LUT (Lutron) PoE (Power over Ethernet)	FIELD HYBRID FACTORY *See Delivery Options

	Model	12V-BLBSC1	12V-BLBSC2	24V-BLBSC1	24V-BLBSC2	24V-BLBSC3	
	Voltage	12V	12V	24V	24V	24V	
	Wattage	1.46 W/ft.	2.93 W/ft.	1.46 W/ft.	2.93 W/ft.	4.5 W/ft.	
	2000K	N/A	N/A	N/A	N/A	290/ft.	
	2700K	117/ft.	212/ft.	113/ft.	233/ft.	338/ft.	
	3000K	121/ft.	221/ft.	117/ft.	237/ft.	344/ft.	
Lu	mens 3500K	117/ft.	236/ft.	126/ft.	249/ft.	329/ft.	
	4200K	131/ft.	252/ft.	133/ft.	265/ft.	344/ft.	
	5000K	130/ft.	256/ft.	132/ft.	261/ft.	338/ft.	
	6300K	121/ft.	272/ft.	132/ft.	276/ft.	341/ft.	
	Cut Points	2 in.	1 in.	4 in.	2 in.	2 in.	
	Max Run	27 ft.	20 ft.	55 ft.	40 ft.	22 ft.	
М	ax Run (Class 2)	41 ft.	20 ft.	65 ft.	32 ft.	21 ft.	
	LED Chips	18/ft.	36/ft.	18/ft.	36/ft.	36/ft.	
	CRI	90+ CRI	90+ CRI	90+ CRI	90+ CRI	90+ CRI	
	Dimensions	0.31 × 0.1 in (W x H)					
	Environment	Indoor / Damp Location (IP20)					
Ambie	ent Temperature	-4 ~ 122°F (-20 ~ 50°C)					
Operati	ing Temperature	-4 ~ 176°F (-20 ~ 80°C)					
	Certification	UL Listed 2108					
	Warranty	7 Year					



Date

Project Notes



## **BLAZE**<sup>™</sup> 100/200/300 LED Tape Light

#### Performance and value for everyday projects. Our most popular tape light, available in a wide range of color temperatures and outputs.

SKU	WATTAGE	LENGTH	WIDTH	HEIGHT		
OMNIDRIVE® X Compact electronic dimmable (ELV) driver for everyday projects.						
DI-ODX-24V30W-J	30W	6.5 in.	3.7 in.	1.36 in.		
DI-ODX-24V60W-J	60W	7.4 in.	3.7 in.	1.36 in.		
DI-ODX-24V96W-J	96W	8.66 in.	3.7 in.	1.36 in.		
DI-ODX-24V120W-J	120W	8.66 in.	3.7 in.	1.36 in.		
DI-ODX-24V200W-J	200W	10.24 in.	4.92 in.	1.95 in.		
SWITCHEX® Driver and Dimmer Switch LED driver and dimmer switch combined in a single gang box.						
DI-24V-SE-60W	60W	1.4 in.	2.1 in.	4.1 in.		
DI-24V-SE-100W	100W	1.4 in.	2.1 in.	4.1 in.		
VLM Series Constan Compact constant-v	t Voltage LED Drivers voltage LED driver					
VLM60W-24-LPM	60W	8.19 in.	2.94 in.	1.31 in.		
VLM100W-24-LPM	100W	8.19 in.	2.94 in.	1.31 in.		
Lutron® Hi-lume™ 1% Dimmable LED Drivers						
DI-DM-24V40W-L3D	40W	4.89 in.	4 in.	2.62 in.		
DI-DM-24V40W-LTE	40W	4.89 in.	4 in.	2.62 in.		
Lutron® Hi-lume Pre	mier 0.1% LED driver					
DI-DM-24V96W-L3D	96W	5.5 in.	2.2 in.	10.5 in.		



# **BLAZE**<sup>™</sup> LED Tape Light

**Specification Sheet** 

Date

Project Notes

#### **RECOMMENDED CHANNELS** NAME SKU DIFFUSION Slim (SL) 48", 72", 96" Aluminum, White, Black DI-CPCHA-SI dotless Canal (CA) 48", 72", 96" Aluminum, White, Black DI-CPCHB-CAN dotless S1 (S1) 48", 72", 96" Aluminum DI-CPCHB-S1 dotless $0.11 = \begin{bmatrix} 1 & 1 \\ \frac{1}{2} & 1.5 \\ \frac{1}{2} & 1.5 \\ \frac{1}{2} \end{bmatrix}$ 10mm Round (RC10) 48", 72", 96" Aluminum 62 .... DI-CPCHB-RC10 dotless 10mm Square (SQ10) 48", 72", 96" Aluminum DI-CPCHB-SQC10 dotless Square (SQ) 48", 72", 96" Aluminum, White, Black DI-CPCHA-SQ dotless 45° (45) 48", 72", 96" Aluminum, White, Black DI-CPCHA-45 dotless 45° Deco (45DCO) 48", 72", 96" Aluminum DI-CPCHB-45DCO dotless 90° Sideview (90) 48", 72", 96" Aluminum $\underbrace{ \bigcup_{j \in M, H} \bigcup_{i \in M, H} \bigcup_{j \in M, H} \bigcup_{i \in M, H} \bigcup_{j \in M, H} \bigcup_{i \in M, H} \bigcup_{j \in M} \bigcup_{i \in M, H} \bigcup_{j \in M, H} \bigcup_{i \in M, H} \bigcup_{i \in M, H} \bigcup_{j \in M, H} \bigcup_{i \in M} \bigcup_{i \in$ DI-CPCHB-90SD dotless Rod (ROD) 48", 72", 96" Aluminum DI-CPCHB-RDCL dotless 1-inch Mud-In (MI1) 48", 72", 96" DI-CPCHB-MUD1 dotless Aluminum Recessed Recessed (REC) 48", 72", 96" Aluminum DI-CPCHB-REC dotless Slim Recessed (SLR) 48", 96" Aluminum DI-CPCHA-SLR dotless Grazer (GZR) 48", 72", 96" Aluminum DI-CPCHB-GRZRNB dotless Waveform (WF) 48", 72" Aluminum DI-CPCHB-WF dotless 1.2 m ( 2.0 m ) ( 2.0 m



# **BLAZE**<sup>™</sup> LED Tape Light

\_

Specification Sheet

<b>BLAZE™</b> 100/ LED Tape Lig		Date Project Notes					
	alue for everyday projects. ape light, available in a wide range of color outputs.	Froject Notes					
MECHANICAL DIAGRAMS							
12V-BLBSC1	0.31 in.						
		j. ⊥ • ⊥ • ⊥ ,⊕. ⊥ • ⊥ • ⊥ ,⊕. ⊥ •					
	0.1 in. [						
12V-BLBSC2	$0.31 \text{ in.} \begin{bmatrix} & & \\ &$						
	0.1 in. C Cut Points: 4 in.	<u> </u>					
24V-BLBSC1	0.31 in.						
	0.1 in. C						
24V-BLBSC2 24V-BLBSC3							
	0.1 in. [						
CONNECTIONS							
	36 in. Bare Lead 20/2 AWG UL 2464 Wire with Strain Relief	36 in. Bare Lead 20/2 AWG UL 2464 Wire with Strain Relief					



# **BLAZE**<sup>™</sup> 100/200/300 LED Tape Light

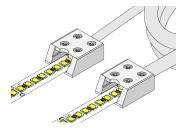
Performance and value for everyday projects. Our most popular tape light, available in a wide range of color temperatures and outputs.

## TERMINAL BLOCK CONNECTORS

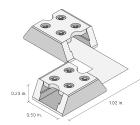
# DI-TB8-CONN-TTT (Tape-to-Tape) 8mm Tape-to-Tape Connector

0.23 in.

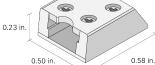
DI-TB8-6JPR (6 in.) DI-TB8-60JPR (60 in.) Jumper Cable (Tape-to-Tape)



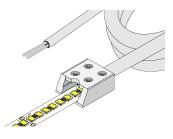
DI-TB8-90-TTT (Tape-to-Tape) 8mm 90° Tape-to-Tape Connector



DI-TB8-CONN-TTW (Tape-to-Wire) 8mm Tape-to-Wire Connector



DI-TB8-60SPL (60 in.) (Tape-to-Wire) Splice Wire (Tape-to-Wire)



## DELIVERY OPTIONS

· Field Assembly

Stock items for in-field assembly. Fastest order fulfillment.

Factory + Field

Finished lengths of light with leads. Channels either bulk or factory finished. Some field assembly required.

Factory Assembly

Fastest installation: fixtures fully assembled in the factory.

Lumen value measured in accordance to IES LM-80-08. LED chips have a luminous flux range with a tolerance of +/- 5%.

- Each maximum run requires a dedicated power feed from the driver. Do not extend beyond the recommended maximum run length. Max run may exceed Class 2 limit. Actual wattage may differ from calculated wattage due to voltage drop across run.
- Do not install product in an environment outside the listed ambient temperature. Exceeding the maximum ambient temperature may damage LED chips, reduce the total lamp life, lumen output, and/or adversely impact color consistency.
- Actual efficacy value is dependent to specified LED driver (power supply). An estimated efficacy value can be calculated as follows: Lumen value divided by average power consumption per foot.

Operating temperature is measured according to the minimum and maximum ambient temperature environment.

BLAZE<sup>™</sup> LED Tape Light

Specification Sheet

Date

Project Notes

# DL diodeled®

## BLAZE<sup>™</sup> 100/200/300 LED Tape Light

Performance and value for everyday projects. Our most popular tape light, available in a wide range of color temperatures and outputs.

#### CERTIFICATIONS

#### Safety

- UL Listed 2108 Low Voltage Lighting System / Low Voltage Luminaire. UL 1598 / CSA 250.0-08, UL 8750. UL 879 / CAN/CSA-C22.2 no. 207-M89. Certified for United States and Canada. File # E469769.
- ULL listed Field Cuttable
- UL Recognized Component Sign Accessories. Available in UL Sign Components Manual (SAM Manual). File # E469770.
- CE & EMC Compliant: Verification No. GZEM141200683705V
- Approved for storage areas of clothes closets per NEC 410.16.A.3 and 410.16.C.5

#### Environmental

RoHS Compliant: Verification No. CANEC1610091501

#### Performance

- Can be used to comply with TITLE 24 Part 6 High efficacy LED requirements JA8-2016-E
- LED chip data measured in accordance to IES LM-80-08.
- Photometric & Colorimetry data measured in accordance to IES LM-79-08, in Elemental LED's Innovation Lab.

#### Saftey / Warnings / Disclosures

- Install in accordance with national and local electrical code regulations 1.
- 2 This product is intended to be installed and serviced by a gualified, licensed electrician
- Only use copper wiring. Use wires rated for at least 176°F (80°C) and certified for use with external connection of 3. electrical equipment
- Each maximum run requires a dedicated power feed from the driver. Do not extend beyond the recommended 4 maximum run length
- Tape light, attached wire leads, and additional extension cables, connectors, etc., are not rated for in-wall installation unless otherwise noted. Tape light and attached wire leads are field-cuttable. 5
- Ensure applicable wire is installed between driver, fixture, and any controls in-between. When choosing wire, 6 factor in voltage drop, amperage rating, and type (in-wall rated, wet location rated, etc.). Inadequate wire installation could overheat wires, and cause fire.
- 7 Do not install in environment where LED chips are exposed to direct sunlight as damage to the phosphor will occur.
- Do not install in environment where excessive heat may exist (ex. close proximity to fireplace, etc.) See Ambient 8 nperature ratings
- Do not install indoor LED tape light products in outdoor / wet location environments. Only wet location tape light models are rated for outdoor / wet locations.
- Do not modify product beyond instructions or warranty will be void. 10.
- Tape light must be handled with care, Excessive handling, bending, and pressure may damage the product. 11. voiding the warranty
- Actual color may vary from what is pictured on this sheet and other print materials due to the limitations of 12 photographic processes
- We reserve the right to modify and improve the design of our fixtures without prior notice. We cannot guarantee to match existing installed fixtures for subsequent orders or replacements in regards to product appearance, CCT, or 13. lumen output

# **BLAZE**<sup>™</sup> LED Tape Light

**Specification Sheet** 

Date

Project Notes

### WARRANTY

#### Limited Warranty

• 7 Years

This warranty does not include the additional accessories referenced in this specification sheet. Complete warranty details for fixtures and additional accessories are available at www.diodeled. com/limited-warranty/ within the Policies section. For warranty related questions please contact product support.

#### **Consumer's Acknowledgment**

Elemental LED, Inc. stands behind its products when they are used properly and according to our specifications. By purchasing our products, the purchaser agrees and acknowledges that lighting design, configuration and installation is a complex process, wherein seemingly minor factors or changes in layout and infield adjustments can have a significant impact on an entire system. Choosing the correct components is essential. Elemental LED is able to work with the original purchaser to make an appropriate product selection to the extent of the limited information that the customer can provide, but it is virtually impossible for Elemental LED to design a system that foresees every unknown factor. For this reason, this Warranty does not cover problems caused by improper design, configuration or installation issues. Any statement from a Elemental LED employee or agent regarding a customer's bill of goods and/or purchase order is NOT an acknowledgment that the products purchased are designed and configured correctly. The purchase agrees and acknowledges that it is the customer's responsibility to adhere strictly to all information contained in the Product Specification Sheets.

There is often more than one way to design, configure and layout an LED lighting application properly to achieve the same lighting effect. Elemental LED strongly recommends that licensed professionals be used in the design and installation of lighting systems that include Elemental LED products. The specifications include important information that a designer and installer should carefully review and strictly follow. Qualified designers and certified and/or licensed installers, with access to the final installation environment, customer goals, and Elemental LED product specifications can make the requisite decisions appropriate for a successful finished lighting application.