

Specification Sheet

BLAZE™ Wet Location 100/200/300 LED Strip Light

Performance and value for everyday projects. Our most popular tape light, available in a wide range of color temperatures and outputs. Suitable for wet locations (IP65). 7 year warranty.

Date			
Project Notes			

FEATURES

- Suitable for applications that are prone to splashing, spraying, or rain (IP65)
- Compatible with Diode LED tape light accessories including channels, drivers, and more
- 12V and 24V platforms
- 100/200/300 lumen outputs
- Precision color rendering with 90+ R9 value
- 7 Year limited warranty



ORDERING CODES Order spools, and components for field assembly				NAL ORI										
Diode LED	Voltage	Model	C	СТ	Length		Channels		Finish	Mou	nting	Driv	ers/	Delivery
DI														
	12V 24V	BLBSC1 BLBSC2 BLBSC3	27 (2700K) 30 (3000K)	50 (5000K) 63 (6300K)	W016 (16.4 foot spool) W100 (100 foot spool)	SL (Slim) CA (Canal) S1 (S1) 16 (16mm) SQ (Square)	45 (45°) 90 (90° Sideview) REF (Reflector) MI1 (1-inch Mud-In)	REC (Recessed) REC (Recessed) WF (Waveform) SCNC (Sconce)	AL (Aluminum) WH (White) BL (Black)	3M (3M Adhesive) MC (Mounting Clip) UC (U-Clip)	VC (Vertical Clip) HNG (Hanging Hardware) RC (Rotating Clip)	ELV (Electronic) 010 (0-10V) MAG (Magnetic) SWX (Switchex)	O/O (On / Off) LUT (Lutron) PoE (Power over Ethernet)	FIELD HYBRID FACTORY *See Delivery Options

Model	12V-BLBSC1 W	12V-BLBSC2 W	24V-BLBSC1 W	24V-BLBSC2 W	24V-BLBSC3 W
Voltage	12V	12V	24V	24V	24V
Wattage	1.46 W/ft.	2.93 W/ft.	1.46 W/ft.	2.93 W/ft.	4.5 W/ft.
2700K	107/ft.	206/ft.	106/ft.	209/ft.	331/ft.
Lumens 3000K	116/ft.	221/ft.	114/ft.	226/ft.	337/ft.
5000K	116/ft.	227/ft.	114/ft.	224/ft.	329/ft.
6300K	N/A	N/A	N/A	N/A	335/ft.
Cut Points	2 in.	1 in.	2 in.	4 in.	2 in.
Max Run	27 ft.	20 ft.	55 ft.	40 ft.	22 ft.
Max Run (Class 2)	41 ft.	20 ft.	65 ft.	32 ft.	21 ft.
LED Chips	18/ft.	36/ft.	18/ft.	36/ft.	36/ft.
CRI	90+ CRI	90+ CRI	90+ CRI	90+ CRI	90+ CRI
Dimensions	0.31 × 0.1 in (W x H)				
Environment	Outdoor / Wet Location (IP65)				
Ambient Temperature	-4 ~ 122°F (-20 ~ 50°C)				
Operating Temperature	-4 ~ 176°F (-20 ~ 80°C)				
Certification	UL Listed 2108				
Warranty	7 Year				



Specification Sheet

BLAZE™ Wet Location 100/200/300 LED Strip Light

Performance and value for everyday projects. Our most popular tape light, available in a wide range of color temperatures and outputs. Suitable for wet locations (IP65). 7 year warranty.

Date		
Project Notes		

SKU	WATTAGE	LENGTH	WIDTH	HEIGHT
OMNIDRIVE® X Compact electronic of	dimmable (ELV) driver	for everyday projec	ts.	
DI-ODX-24V30W-J	30W	6.5 in.	3.7 in.	1.36 in.
DI-ODX-24V60W-J	60W	7.4 in.	3.7 in.	1.36 in.
DI-ODX-24V96W-J	96W	8.66 in.	3.7 in.	1.36 in.
DI-ODX-24V120W-J	120W	8.66 in.	3.7 in.	1.36 in.
DI-ODX-24V200W-J	200W	10.24 in.	4.92 in.	1.95 in.
SWITCHEX® Driver a LED driver and dimm	nd Dimmer Switch er switch combined ir	n a single gang box.		
DI-24V-SE-60W	60W	1.4 in.	2.1 in.	4.1 in.
DI-24V-SE-100W	100W	1.4 in.	2.1 in.	4.1 in.
VLM Series Constant Compact constant-v				
VLM60W-24-LPM	60W	8.19 in.	2.94 in.	1.31 in.
VLM100W-24-LPM	100W	8.19 in.	2.94 in.	1.31 in.
Lutron® Hi-lume™ 1%	Dimmable LED Driver	rs		
DI-DM-24V40W-L3D	40W	4.89 in.	4 in.	2.62 in.
DI-DM-24V40W-LTE	40W	4.89 in.	4 in.	2.62 in.
Lutron® Hi-lume Prer	mier 0.1% LED driver			
DI-DM-24V96W-L3D	96W	5.5 in.	2.2 in.	10.5 in.



RECOMMENDED CHANNELS

NAME	SKU	DIFFUSION	
Slim (SL) 48", 72", 96" Aluminum, White, Black	DI-CPCHA-SL	dotless	0 Mars (0 Mars) 0 Mars
Canal (CA) 48", 72", 96" Aluminum, White, Black	DI-CPCHB-CAN	dotless	00 m 3 m 3 m n 1 m n
S1 (S1) 48", 72", 96" Aluminum	DI-CPCHB-S1	dotless	19 1 1 1 1 1 1 1 1 1 1 1 1 1 1 1 1 1 1
16mm (16) 48", 72", 96" Aluminum	DI-CPCHB-16MM	dotless	00m
Square (SQ) 48", 72", 96" Aluminum, White, Black	DI-CPCHA-SQ	dotless	130 m
45° (45) 48", 72", 96" Aluminum, White, Black	DI-CPCHA-45	dotless	10 - All a
90° Sideview (90) 48", 72", 96" Aluminum	DI-CPCHB-90SD	dotless	100 x 100 x 100 x 100 x 100 x
Reflector (REF) 48", 72", 96" Aluminum	DI-CPCHB-RFCTR	dotless	
1-inch Mud-In (MI1) 48", 72", 96" Aluminum	DI-CPCHB-MUD1	dotless	100 m
2-inch Mud-In (MI2) 48", 72", 96" Aluminum	DI-CPCHB-MUD2	dotless	100 a
Recessed (REC) 48", 72", 96" Aluminum	DI-CPCHB-REC	dotless	0.00 m (0.00 m)
Waveform (WF) 48", 72" Aluminum	DI-CPCHB-WF	dotless	1990 Table 1990
Sconce (SCNC) 48", 72", 96" Aluminum	DI-CPCHB-SCNC	dotless	100 × 100 ×



Specification Sheet

BLAZE™ Wet Location 100/200/300 LED Strip Light

Performance and value for everyday projects. Our most popular tape light, available in a wide range of color temperatures and outputs. Suitable for wet locations (IP65). 7 year warranty.

Date	
Project Notes	

MECHANICAL DIAGRAMS Cut Points: 2 in. 12V-BLBSC1 W 24V-BLBSC1 W Cut Points: 1 in. 12V-BLBSC2 W Cut Points: 4 in. 24V-BLBSC2 W 0.49 in. Cut Points: 2 in. 24V-BLBSC3 W 0.1 in. CONNECTIONS 36 in. Bare Lead 20/2 AWG UL 2464 Wire with Strain Relief 36 in. Bare Lead 20/2 AWG UL 2464 Wire with Strain Relief



Specification Sheet

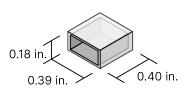
BLAZE™ Wet Location 100/200/300 LED Strip Light

Performance and value for everyday projects. Our most popular tape light, available in a wide range of color temperatures and outputs. Suitable for wet locations (IP65). 7 year warranty.

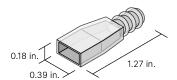
Date			
Project Notes			

TERMINAL BLOCK CONNECTORS

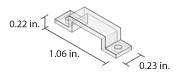
DI-WL-EC (Closed End Cap) Terminal Closed End Cap



DI-WL-EC (Open End Cap) Terminal Open End Cap



DI-0754 Mounting Clip Wet Location Mounting Clip



DELIVERY OPTIONS

· Field Assembly

Stock items for in-field assembly. Fastest order fulfillment.

· Factory + Field

Finished lengths of light with leads. Channels either bulk or factory finished. Some field assembly required.

Factory Assembly

Fastest installation: fixtures fully assembled in the factory.

- Lumen value measured in accordance to IES LM-80-08. LED chips have a luminous flux range with a tolerance of +/- 5%.
- Each maximum run requires a dedicated power feed from the driver. Do not extend beyond the recommended maximum run length. Max run may exceed Class 2 limit. Actual wattage may differ from calculated wattage due to voltage drop across run.
- Do not install product in an environment outside the listed ambient temperature. Exceeding the maximum ambient temperature may damage LED chips, reduce the total lamp life, lumen output, and/or adversely impact color consistency.
- Actual efficacy value is dependent to specified LED driver (power supply). An estimated efficacy value can be calculated as follows: Lumen value divided by average power consumption per foot.
- Operating temperature is measured according to the minimum and maximum ambient temperature environment.



Specification Sheet

BLAZE™ Wet Location 100/200/300 LED Strip Light

Performance and value for everyday projects. Our most popular tape light, available in a wide range of color temperatures and outputs. Suitable for wet locations (IP65). 7 year warranty.

Date		
Project Notes		

CERTIFICATIONS

Safety

- UL Listed 2108 Low Voltage Lighting System / Low Voltage Luminaire. UL 1598 / CSA 250.0-08, UL 8750. UL 879 / CAN/CSA-C22.2 no. 207-M89. Certified for United States and Canada. File # E469769.
- III Listed Field Cuttable
- UL Recognized Component Sign Accessories. Available in UL Sign Components Manual (SAM Manual). File # E469770.
- CE & EMC Compliant: Verification No. GZEM141200683705V
- Approved for storage areas of clothes closets per NEC 410.16.A.3 and 410.16.C.5

Environmental

RoHS Compliant: Verification No. CANEC1610091501

Performance

- Can be used to comply with TITLE 24 Part 6 High efficacy LED requirements JA8-2016-E
- LED chip data measured in accordance to IES LM-80-08.
- Photometric & Colorimetry data measured in accordance to IES LM-79-08, in Elemental LED's Innovation Lab.

Saftey / Warnings / Disclosures

- Install in accordance with national and local electrical code regulations
- 2. This product is intended to be installed and serviced by a qualified, licensed electrician.
- 3. Only use copper wiring. Use wires rated for at least 176°F (80°C) and certified for use with external connection of
- 4. Each maximum run requires a dedicated power feed from the driver. Do not extend beyond the recommended maximum run length
- Tape light, attached wire leads, and additional extension cables, connectors, etc., are not rated for in-wall installation unless otherwise noted. Tape light and attached wire leads are field-cuttable.
- Ensure applicable wire is installed between driver, fixture, and any controls in-between. When choosing wire 6. factor in voltage drop, amperage rating, and type (in-wall rated, wet location rated, etc.). Inadequate wire installation could overheat wires, and cause fire.
- 7. Do not install in environment where LED chips are exposed to direct sunlight as damage to the phosphor will occur.
- 8. Do not install in environment where excessive heat may exist (ex. close proximity to fireplace, etc.) See Ambient
- Do not install indoor LED tape light products in outdoor / wet location environments. Only wet location tape light models are rated for outdoor / wet locations.
- 10. Do not modify product beyond instructions or warranty will be void.
- 11. Tape light must be handled with care. Excessive handling, bending, and pressure may damage the product, voiding the warranty.
- 12. Actual color may vary from what is pictured on this sheet and other print materials due to the limitations of photographic processes.
- We reserve the right to modify and improve the design of our fixtures without prior notice. We cannot guarantee to 13. match existing installed fixtures for subsequent orders or replacements in regards to product appearance, CCT, or lumen output.

WARRANTY

Limited Warranty

• 7 Years

This warranty does not include the additional accessories referenced in this specification sheet. Complete warranty details for fixtures and additional accessories are available at www.diodeled.com/limited-warranty/ within the Policies section. For warranty related questions please contact product support.

Consumer's Acknowledgment

Elemental LED, Inc. stands behind its products when they are used properly and according to our specifications. By purchasing our products, the purchaser agrees and acknowledges that lighting design, configuration and installation is a complex process, wherein seemingly minor factors or changes in layout and infield adjustments can have a significant impact on an entire system. Choosing the correct components is essential. Elemental LED is able to work with the original purchaser to make an appropriate product selection to the extent of the limited information that the customer can provide, but it is virtually impossible for Elemental LED to design a system that foresees every unknown factor. For this reason, this Warranty does not cover problems caused by improper design, configuration or installation issues. Any statement from a Elemental LED employee or agent regarding a customer's bill of goods and/or purchase order is NOT an acknowledgment that the products purchased are designed and configured correctly. The purchase agrees and acknowledges that it is the customer's responsibility to adhere strictly to all information contained in the Product Specification Sheets.

There is often more than one way to design, configure and layout an LED lighting application properly to achieve the same lighting effect. Elemental LED strongly recommends that licensed professionals be used in the design and installation of lighting systems that include Elemental LED products. The specifications include important information that a designer and installer should carefully review and strictly follow. Qualified designers and certified and/or licensed installers, with access to the final installation environment, customer goals, and Elemental LED product specifications can make the requisite decisions appropriate for a successful finished lighting application.