





LARGE MODEL

LED FLOOD LIGHT

300W











MAXIMUM ENERGY SAVINGS

This high quality NEMO LED flood light is designed with the latest technology for optimal performance and is ideal for signs, accent architecture, flags, parking lots, and landscape lighting. LED technology has a longer life expectancy than fluorescent lighting, and emits no UV rays, contains no mercury, and does not flicker.









Greater light comfort, improved planning and more selection options for a wide spectrum of applications - the NEMO LED Floodlight range of luminaires has been specifically developed for wide-area and plaza lighting and sets new standards for complete building and facility lighting solutions.

SLEEK DESIGN

Integrated aluminum material (ADC12) die-cast formation;

The surface is covered with black powder sprayed with special metal powder for outdoor use, which increases the dull polish concave-convex feeling and expands the heat dissipation area.

The SMD terminal can be pluggable and installed between the PCB board and the driver which is for the future maintenance (replacement of the driver or the PCB board);

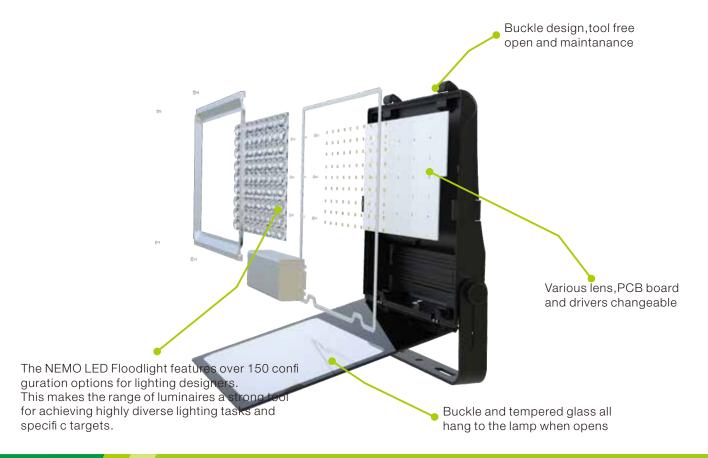
Tempered glass adopts snap-on fixing method, which is convenient for future maintenance (To open the fixtures without tools).

The light-weight and ultra-thin design ensures light weight and is easy to transport and install under the premise of ensuring heat dissipation of the lamn:

The streamlined appearance has a small wind resistance coefficient, which is also conducive to air flow and heat dissipation;

The housing fixture is integrated of watertightness, and the waterproof level can reach Ip67;

The products has passed multiple certifications, ETL CE CB SAA ENEC IP66 IK08, salt spray test etc.





SMALL MODEL 300W

STREET LIGHT SPECIFICATION SHEET

Product			
Model (DLC NO.)	LSNFL-300W 155LM/W±3%		
Efficiency			
Luminous Flux (Photometered)	46500lm		
Driver	2* XLG-150-H-A		
	2* SS-150GA-56		
Beam Angle	10° 20° 60° 90° 120° 158*95° 49*21°		
ССТ	30K - 3000K 50K - 5000K 57K - 5700K 40K - 4000K		
CRI	>70		
Photocell	Optional		

Product					
Model	LSNFL-300W				
Weight/Packaging	1				
Luminaire Weight	441x357x60mm				
Packaging Dimensions	570x510x130mm				
Packaged Weight	7.0Kg				

Electrical Characteristics (Luminaire)

Power Consumption	. 300W				
Input Volt	100-277VAC / 200-240VAC				
Frequency Range	47-63Hz				
Power Factor	>0.95 / 230VAC				
Total Harmonic Distortion	< 20%				
Dimming Function	1 - 10V Continuous / PWM				
Dillilling Function	DALI Optional				

Environmental

IP Rating	IP66			
Impact Rating	lk08			
Salt Spray Tested	Yes			
Operating Temp. Range	-30° ~ 122°F (-30° ~ 45°C)			
Operating Humidity	15 - 90%			
Thermal Management Type	Natural air cooling			
Expected Lifespan	50,000 Hours to 70% Brightness			
Material Composition (Body)	ADC-12 Aluminium Alloy (<0.1% copper content)			
Material Composition (Optics)	PMMA (UV Resistance)			
Material Composition (Cover)	Extra clear tempered glass protect			
Mounting/Bracket Type	Post-top position, Side-entry position			
Cable Gland	Pg11(Stainless steel)			
Cable Ø Entry Range	10 -14mm			

Certficates (Safety Standards)

ETL		√
DLC(Standard)		√
ENEC	IEC/EN60598-2-3	✓
СВ	IEC/EN60598-1	√
TUV CE-LVD	- IEC/EN62778	√
Australian deviation		√
TUV CE-EMC	EN55014	
	EN61547	,
	EN61000-3-2	√
	EN61000-3-3	
SAA		√
TUV IKO8		√
Salt Spray Test	24H	√
IP66	By ENEC	√
Flammability test	By ENEC	√

N	ar	rar	١t	y		

5 years extended warranty optional

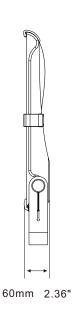


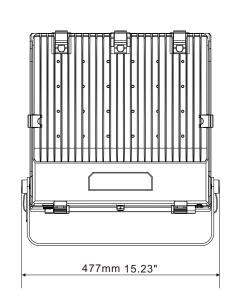
DIMENSIONS

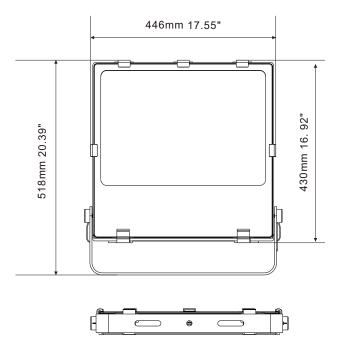
Length: 15.23 in (477mm) Height: 20.39in (518mm)

Width: 2.36 in (60 mm) Height (Including Bracket): 20.39 in (518 mm)

Height (Not including Bracket): 16.92 in (430 mm)

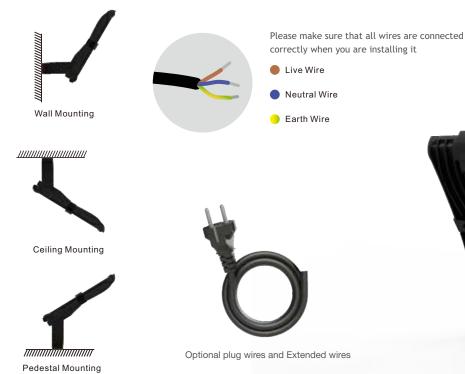






MOUNTING OPTIONS

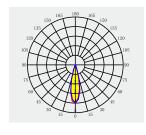
A Variety of installation methods to meet your needs

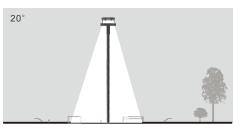


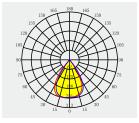


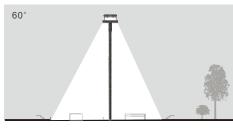


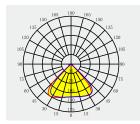
PHOTOMETRIC OPTIONS

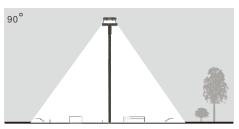





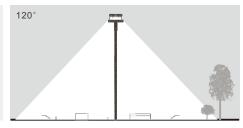




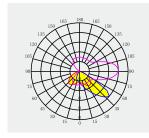


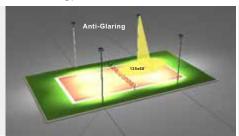





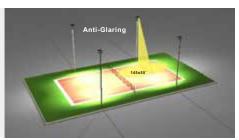


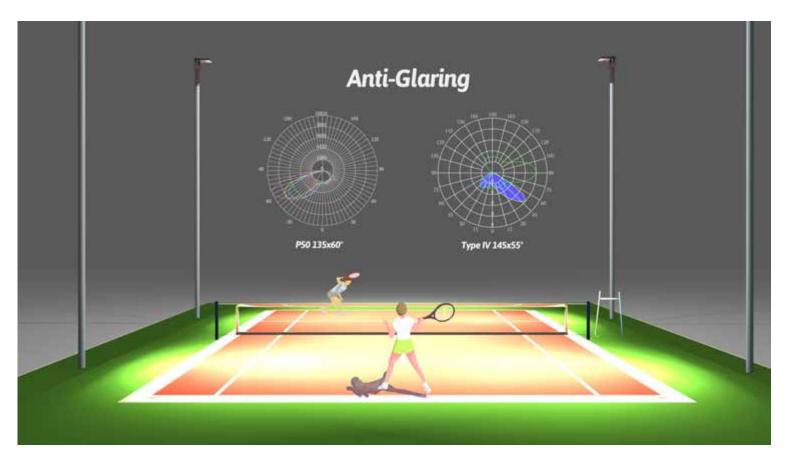
Special for tennis court (Anti-Glaring)







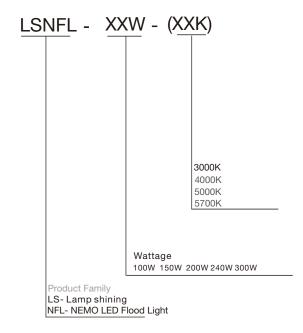






ORDERING EXAMPLE

NEMO LED FLOOD LIGHT



▶ ACCESSORY: PHOTOCELL

This fixture is optional with photocell sensor

ACCESSORY: SURGE PROTECTION DEVICE

This fixture is optional with 10KV or 20KV SPD.

SPD surge protection devices is perfectly adapted for outdoor lighting to provide single phase protection for line/neutral, line/ground and neutral/ground in accordance with IEEEE C62.41 2002 C High, UL1449 and IEC61643-11



Optional

 Photocell integration controls 120-277Volt

Optional