

RGBW SERIES TAPE LIGHT

24V DC High Output RGB + 3000K

Alternating 3-in-1 LEDs with 3000K warm white LEDs provide a dynamic color range that extends passed traditional RGB. RGBW lighting combines RGB with white color mixing to create millions of color possibilities while maintaining even greater brightness and overall color saturation.

- Dynamic RGB+3000K warm white color mixing capabilities
- · Create millions of color combinations for impactful installations
- · Features 3-in-1 RGB LEDs with alternating 3000K LEDs
- Lumen output ranging up to 240Lm per foot
- Cuttable every 6.56" with 22ft max run
- · Easy installation featuring 3M VHB adhesive backing
- Available in IP54 & IP65 rating options
- Control via DMX for color and dimming (requires DMX receiver)
- · cULus Listed for indoor dry/damp, and wet locations
- 50,000 hours rated life












HTL-RGBW SERIES QUICK SPECS		
VOLTAGE	24V DC	
WATTAGE	4.4W / ft	
LUMENS	Up to 240Lm / ft	
CCT OPTIONS	RGBW (3000K)	
CRI	90+ (3000K)	
MAX RUN	22ft	
CUTTING POINTS	6.56" (166mm)	
IP RATING	IP54 - Coated / IP65 - Jacketed	
DIMMING	5-100% (Requires Secondary Side Controller)	
DIMENSIONS	0.47" (12mm) W x 0.06" (1.65mm) H	
BEAM ANGLE	120°	
OPERATING TEMP	5°C (41°F) to 70°C (158°F)	
CERTIFICATIONS	cULus Listed - Dry / Damp / Wet Location	
RATED LIFE	50,000 Hours	

PROJECT:	
TROSECT.	
TYPE:	
LOCATION:	
CATALOG NUMBER:	



HTL-RGBW SERIES IP RATINGS

IP54 (Coated)

Features a light nano-coating applied to the tape light and LED's that protects from moisture and dust. **Best suited:** Indoor dry & damp locations

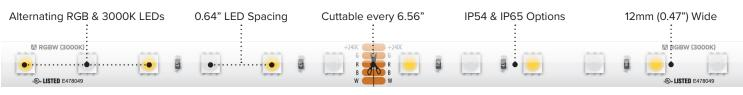


IP65 (Jacketed)

Features a clear protective silicone jacketing that protects the tape light from sprayed water and dust. **Best suited:** Indoor & Outdoor damp & wet locations

*Not suitable for exposure to chemicals or salt.

HTL-RGBW SERIES QUICK LOOK



22ft Max Run



VOLTAGE LUMENS / FT WATTAGE / FT IP RATING CUTTING MAX RUN ITEM NUMBER CCT LENGTH CRI HTL-RGBW 24V DC RGBW 16.4 ft 240Lm / ft 4.4W / ft IP54 90+ 6.56" (100mm) 22 ft HTL65-RGBW 24V DC RGBW 16.4 ft 240Lm / ft 4.4W / ft IP65 22 ft 90+ 6.56" (100mm) HTL-RGBW-100 24V DC RGBW 100 ft 240Lm / ft 4.4W / ft IP54 90+ 22 ft 6.56" (100mm) 24V DC **RGBW** HTL-RGBW-CC Custom Cut* 240Lm / ft 4.4W / ft IP54 90+ 6.56" (100mm) 22 ft HTL65-RGBW-CC 24V DC **RGBW** Custom Cut* 240Lm / ft 4.4W / ft IP65 90+ 6.56" (100mm) 22 ft

16.4ft Reels (IP54) Include:

Attached 3ft Lead Wire / (3) TL-5PWR-HD

16.4ft Reels (IP65) Include:

Attached 2ft IP65 Lead Wire +6" Conkit / Attached 2ft IP65 Tail Wire +6" Conkit / (3) HD Power Feeds (IP20)

100ft Reels (IP54) Include: Attached 3ft Lead Wire / (5) TL-5PWR-HD

HTL-RGBW SERIES ORDERING INFORMATION

Custom Cut: Order (1) CONKIT-CC Assembly Fee per length of tape; includes 3ft soldered lead wire and shrink tube cover; for additional wire, add (1) TL-WIRE per ft

*Custom Cut Lengths must be calculated in 6.56" increments (Min 1ft / Max. 22ft). See page 3 for cut increment guide.

HTL-RGBW SERIES ACCESSORIES ITEM NUMBER DESCRIPTION TL-5PWR-HD 6' HD Power Feed (IP54) TL-5SPL-HD HD Splice (IP54) TL-5JUMP6-HD 6" HD Linking Cable (IP54) TL-5JUMP24-HD 24" HD Linking Cable (IP54) TL-5JUMP65-.5 6" Linking Cable (IP65) TL-5JUMP65-1 12" Linking Cable (IP65) TL-5JUMP65-2 24" Linking Cable (IP65) WIRE-15-5PIN 15ft (20/5) Wire Spool WIRE-CMP-100-6PIN 100ft (16/6) In-wall Rated Wire Spool INLINE-RGBW-CTRL Simple Select In-line Controller (RGBW) RCWY-PVC-1M 1m Plastic Wire Cover Raceway



WIRE-CMP-100-6PIN





Custom Cut Orders - Please Allow Up To 2-4 Weeks Order Processing & Delivery





WIRE-15-5PIN

TL-5PWR-HD

TL-5JUMP24-HD

TL-5SPL-HD

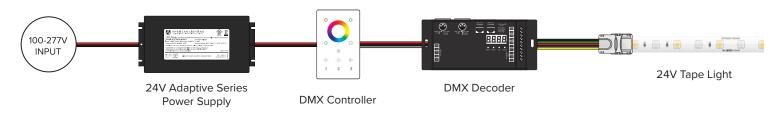
TL-5JUMP65-.5 TL-5JUMP65-1 TL-5JUMP65-2



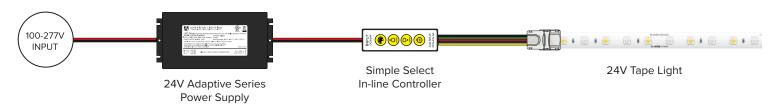




HTL-RGBW SERIES DMX QUICK SET-UP



HTL-RGBW SERIES SIMPLE SELECT QUICK SET-UP



RECOMMENDED POWER SUPPLIES

ITEM NUMBER	DESCRIPTION	MAX / MIN LOAD	INPUT VOLTAGE	OUTPUT VOLTAGE	DIMMABLE	DIMENSIONS
ADPT-DRJ-30-24	Adaptive Series 30W	30W / 3W	100-277V AC	24V	Yes*	6.49"L x 3.6"W x 1.02"H
ADPT-DRJ-60-24	Adaptive Series 60W	60W / 6W	100-277V AC	24V	Yes*	7.4"L x 3.6"W x 1.02"H
ADPT-DRJ-96-24	Adaptive Series 96W	96W / 9.6W	100-277V AC	24V	Yes*	8.66"L x 3.6"W x 1.61"H
ADPT-DRJ-192-24	Adaptive Series 192W (2 x 96W)	192W / 19.2W	100-277V AC	24V	Yes*	10.94"L x 4.25"W x 1.8"H
ADPT-DRJ-288-24	Adaptive Series 288W (3 x 96W)	288W / 28.8W	100-277V AC	24V	Yes*	11.85"L x 4.25"W x 1.8"H



HTL-RGBW SERIES CUT INCREMENT GUIDE

Segment	Length	Length	
	(MM)	(Inches)	(Feet)
1	166	6.56	0.55
2	332	13.12	1.09
3	498	19.68	1.64
4	664	26.24	2.19
5	830	32.8	2.73
6	996	39.36	3.28
7	1162	45.92	3.83
8	1328	52.48	4.37
9	1494	59.04	4.92
10	1660	65.6	5.47
11	1826	72.16	6.01
12	1992	78.72	6.56
13	2158	85.28	7.11
14	2324	91.84	7.65
15	2490	98.4	8.20
16	2656	104.96	8.75
17	2822	111.52	9.29
18	2988	118.08	9.84
19	3154	124.64	10.39
20	3320	131.2	10.93
21	3486	137.76	11.48
22	3652	144.32	12.03
23	3818	150.88	12.57
24	3984	157.44	13.12
25	4150	164	13.67
26	4316	170.56	14.21
27	4482	177.12	14.76
28	4648	183.68	15.31
29	4814	190.24	15.85
30	4980	196.8	16.40

Segment	Length (MM)	Length (Inches)	Length (Feet)	
31	5146	203.36	16.95	
32	5312	209.92	17.49	
33	5478	216.48	18.04	
34	5644	223.04	18.59	
35	5810	229.6	19.13	
36	5976	236.16	19.68	
37	6142	242.72	20.23	
38	6308	249.28	20.77	
39	6474	255.84	21.32	
40	6640	262.4	21.87	





LIMITED PRODUCT WARRANTY

Our products are warranted to be free from defects in material and workmanship for the warranty period listed. Warranty periods begin from the date of shipment from American Lighting Inc's warehouse to the original purchaser. Products that prove to be defective during their specific warranty period will be either repaired or replaced, at the sole discretion of American Lighting Inc. Claims for defective products must be submitted in writing to American Lighting Inc's RGA Department within the warranty period. Upon approval of such return, American Lighting Inc reserves the right to inspect the product for misuse or abuse. Claims for indirect or consequential damages or for product that, in American Lighting Inc's opinion, has been misused will be denied. This is a warranty of product reliability only and not a warranty of merchantability or fitness for a particular purpose. American Lighting Inc shall have no liability whatsoever in any event for payment of incidental or consequential damages, including, without limitations, installation costs and/or damages for personal injury and/or property. These products may represent a possible shock or fire hazard if improperly installed or altered in any way. This warranty does not apply to any product that has not been properly installed in accordance with current local codes and/or the National Electrical Code. Products that require a transformer, driver, or power supply must be used in conjunction with American Lighting Inc's recommended power supply to ensure safety and retain product warranty.

PRODUCT SPECIFICATIONS

For the latest product information, updates, instructions and details concerning specifications, colors, finishes, performance, installation and design, visit www.americanlighting.com. Color may vary from the color printed herein due to limitations in photographic and printing processes. American Lighting Inc. reserves the right to change product specifications without notice. Other product specifications such as color temperature, wavelength characteristics and lumen output are subject to production limitations and may vary.

LED technology is changing rapidly, and not all color temperatures and performance levels can be duplicated at a later time. Best practices include purchasing 10-15% more for a particular project on the same initial order where white LED color temperatures must be maintained over project and product life. Eventual product replacement should be considered at layout and design stages. Best practices also include testing connections and product performance prior to mounting and/or installing.

AVERAGE LIFE

Average incandescent lamp life, rated life and average life are terms used to describe the number of hours at which half of the lamps have failed. For LEDs, the hours of rated life specify the point where 70% of original lumen output is reached. Below this point, the effective life is over, however, the LED may still emit light. Individual results may vary with actual environmental conditions including, but not limited to, proper installation, ambient temperature and/or input voltage fluctuations.