

Point LED Pendant PNTP Series

Features

This pendant utilizes LED low voltage technology in various length metal cylinders. Cylinder is available in several color choices.

Light engine includes LED module rated at 50,000 hours. Pendant is suspended from 9' adjustable cable. Product can be used over receptions desks, restaurants, and in any task lighting application. Driver is located in the canopy which mounts to standard junction box (not included).

Construction

Pendant is supported with a 1/8" IP threaded stem and jam nut. Metal tube is made from 1/8" thick aluminum. Canopy is 5-1/2" x 1-3/8" deep and fits over a standard junction box. Canopy is retained to the junction box from the inside with 2 mounting screws and the cover is retained with a strain relief. Power supply connections must be made inside a junction box (not included).

Finish

All exposed metal parts are satin nickel, polished chrome, white or black. Canopy is painted to match finish.

Diffuser

Diffuser is metal

Electrical

120V (1-Light) and 120-277V (3-Light) TRIAC and ELV dimming (3-Light 120V only*).


LED


Integrated LED module capable of producing: 5W = 240 source lumens 9W = 720 source lumens 3000K (CCT). Rated for 50,000 Hrs., 90 CRI.

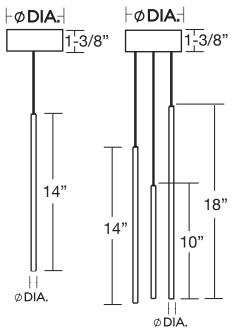
Certification

All fixtures are cETLus listed for indoor damp locations.

Specifications and dimensions subject to change without notice.







Ordering Information:

1-Light Satin Nickel PNTP0102L30ENSN	Polished Chrome PNTP0102L30ENPC	Black PNTP0102L30ENBK	White PNTP0102L30ENWH	LED 5W	Source Lumens 240	CCT 3000K	Canopy DIA. 5-1/2"		Tube DIA. 7/16"
3-Light*					Source		Canopy		Tube
Satin Nickel	Polished Chrome	Black	White	LED	Lumens	CCT	DIA.	Н	DIA.
PNTP0107L30D1SN	PNTP0107L30D1PC	PNTP0107L30D1BK	PNTP0107L30D1WH	9W	720	3000K	5-1/2"	18"	7/16"

3-Light fixture has 14", 10" and 18" high individual pendants.